Journal of Child Psychology and Psychiatry 65:4 (2024), pp 481–507

# Annual Research Review: 'There, the dance is – at the still point of the turning world' – dynamic systems perspectives on coregulation and dysregulation during early development

# Sam Wass,<sup>1</sup> D Emily Greenwood,<sup>1</sup> Giovanni Esposito,<sup>1</sup> Celia Smith,<sup>2</sup> Isil Necef,<sup>1</sup> and Emily Phillips<sup>1</sup>

<sup>1</sup>UEL BabyDevLab, Department of Psychology, University of East London, London, UK; <sup>2</sup>Institute of Psychology Psychiatry and Neuroscience, King's College, London, UK

During development we transition from coregulation (where regulatory processes are shared between child and caregiver) to self-regulation. Most early coregulatory interactions aim to manage fluctuations in the infant's arousal and alertness; but over time, coregulatory processes become progressively elaborated to encompass other functions such as sociocommunicative development, attention and executive control. The fundamental aim of coregulation is to help maintain an optimal 'critical state' between hypo- and hyperactivity. Here, we present a dynamic framework for understanding child-caregiver coregulatory interactions in the context of psychopathology. Early coregulatory processes involve both passive entrainment, through which a child's state entrains to the caregiver's, and active contingent responsiveness, through which the caregiver changes their behaviour in response to behaviours from the child. Similar principles, of interactive but asymmetric contingency, drive joint attention and the maintenance of epistemic states as well as arousal/alertness, emotion regulation and sociocommunicative development. We describe three ways in which active child-caregiver regulation can develop atypically, in conditions such as Autism, ADHD, anxiety and depression. The most well-known of these is insufficient contingent responsiveness, leading to reduced synchrony, which has been shown across a range of modalities in different disorders, and which is the target of most current interventions. We also present evidence that excessive contingent responsiveness and excessive synchrony can develop in some circumstances. And we show that positive feedback interactions can develop, which are contingent but mutually amplificatory child-caregiver interactions that drive the child further from their critical state. We discuss implications of these findings for future intervention research, and directions for future work. Keywords: Coregulation; self-regulation; emotion regulation; sociocommunicative development; attention; ASD; ADHD; anxiety; depression.

# Why study interactions?

There is no such as thing as a baby  $[\ldots]$  you are describing a baby and someone

(Winnicott, 1957, p.137)

At the still point of the turning world. Neither flesh nor fleshless;

Neither from nor towards; at the still point, there the dance is,

But neither arrest nor movement. And do not call it fixity,

Where past and future are gathered. Neither movement from nor towards,

Neither ascent nor decline. Except for the point, the still point,

There would be no dance, and there is only the dance. (Eliot, 1922) A new life emerges, literally, from the flesh of their parent. Winnicott's assertion that 'there is no such thing as a baby' considered on their own is, when we consider is the very early stages of life, self-evident. During prenatal development, the foetus is entirely dependent on their parent; throughout the first few months and years of postnatal development, we spend all of our waking hours in the company of an adult caregiver, and rely on them for everything. Over the first few years of life, we transition from interdependence to self-dependence; but the transition is a gradual one.

In most cases, young infants and their caregivers work jointly together to manage the basic regulatory functions that are essential for their survival. Like all regulatory functions, these are defined by temporal interdependencies: how the system changes between time<sub>x</sub> and time<sub>x + t</sub> is contingent on the state of the system at time<sub>x</sub> (Bergson, 2007; Cole, Lougheed, Chow, & Ram, 2020; Lunkenheimer, Hamby, Lobo, Cole, & Olson, 2020). But the crucial point of difference for coregulation is that it is also relational in essence: the change in partner 1 is contingent not just on the previous state of partner 1, but also on

Conflict of interest statement: No conflicts declared.

<sup>© 2024</sup> The Authors. Journal of Child Psychology and Psychiatry published by John Wiley & Sons Ltd on behalf of Association for Child and Adolescent Mental Health.

This is an open access article under the terms of the Creative Commons Attribution-NonCommercial License, which permits use, distribution and reproduction in any medium, provided the original work is properly cited and is not used for commercial purposes.

the state of partner 2 (Bales et al., 2023; Fogel, 1993; Schneirla, 1946). In this way, coregulation is like a dance—or a series of intricate, interleaved dances across different levels and different systems, each essential for keeping us alive (Feldman, 2007; Kopp, 1982; Munakata, Snyder, & Chatham, 2012; Nigg, 2017; Tronick, 1982; Zhang, Gatzke-Kopp, Cole, & Ram, 2022). This dance for life is defined by movement "[n]either from not towards" that is "neither arrest nor movement". It is through both partners continually moving and responding to one another that we achieve stability—at "the still point of the turning world" (Eliot, 1922).

During early life, caregiver–infant coregulation primarily exists to help infants maintain an optimal level of Central Nervous System (CNS) arousal, intermediate between over- and underexcitation, across low-level fluctuations driven by sleep/wake cycles, feeding cycles, environmental changes and so on. Over time, it progressively becomes elaborated through hierarchical, vertically integrative processes to include firstly emotional and sociocommunicative functions, almost all of which develop through early child–caregiver interactions; and, later on, cognitive, epistemic and metacognitive states as well (Fogel, 1993; Geva & Feldman, 2008; Le et al., 2021; Smith & Gasser, 2005; Zhang et al., 2022).

Understanding these processes is practically important—for example, for understanding how to calm down a child when they are upset. When a child is upset, you take action to soothe them. Shouting at a crying child will generally make them cry for longer; but sitting completely still as you calm them is less effective than standing up yourself, picking up the child and walking around the room as you soothe them (Esposito et al., 2013; Ohmura et al., 2022). From this, we can tell that simply staying calm yourself is not the best way to help a child calm down. Understanding how caregiver and child arousal states influence one another dynamically is practically crucial for soothing a distressed child.

Understanding the complexity of dyadic interactions is equally important when we consider the development of higher order functions such as attention and learning. In contrast to traditional approaches which view learning as a process of static information transmission from an adult teacher to a child learner, more recent approaches suggest that social attention and learning involve both partners continually and dynamically adapting and responding to one another (Begus & Southgate, 2018; Feldman, 2007; Masek et al., 2021; Yu & Smith, 2016). But how exactly do my behaviours during this dance affect my child, over short and long time frames? For example, if I work harder to engage and maintain their attention, then how does this affect my child's ability to pay attention and control their behaviour when they are on their own later on?

In this paper we consider these questions, and we lay out a dynamic systems framework that aims to

understand coregulatory influences during development across multiple timescales and different levels of hierarchical integration.

First, we discuss the methods that have been used to study these processes. We describe how recent developments have allowed us to expand the timescales over which we study development. This includes both fine-grained (e.g. dual EEG recordings at the millisecond level) and coarse-grained timescales (e.g. recordings using home wearables over days, weeks and months). New methods drive new theories (Dale, Warlaumont, & Johnson, 2023), and these new measurement techniques have opened important new perspectives on how coregulatory influences develop over time.

Next, in Part 2, we lay out our theoretical framework for how coregulatory dynamics influence early development, concentrating on the 0–4 years age range. First (Part 2a) we describe how the endpoint of regulation is to maintain an optimal 'critical' state between overexcitation and underexcitation. We describe how fine-grained analyses show that two interacting partners are constantly moving, and mutually adapting to one another, around this 'critical' state.

Then, we describe two different types of interpersonal influence that operate across child-caregiver dyads—regulatory processes (which move the dyad towards the critical state) (Part 2b) and dysregulatory processes (which move them away from the critical state) (2c).

Both regulation and dysregulation take place through two types of mechanism. The first are passive or automatic processes, through which the simple presence of one partner in a particular state shifts the other partner into the same state. For example, a caregiver's stable arousal patterns might help a child to maintain stable arousal (a passive regulatory process); or their dysregulated daily rhythms might disrupt a developing child's sleepwake cycles (a passive dysregulatory process).

The second type of mechanism is active or effortful processes, through which changes in one partner induce compensatory changes in the other partner. For example, a caregiver might pick up an upset child and soothe them (an active regulatory processes); or they might shout at their child to stop crying (an active dysregulatory process). Borrowing concepts from dynamic systems theory we shall describe a multistable system, in which caregiver and child influence one another in such a way that both regulatory and dysregulatory dynamics develop into stable, persistent states.

In Part 3, we describe evidence that these two concepts, of regulation and dysregulation that can both operate through active/passive processes, can influence development across multiple hierarchical domains. First, we consider arousal within the central nervous system (Part 3a). Second, we consider affective states and communicative signalling (Part 3b). Third, we consider attention, executive control and metacognitive awareness (Part 3c).

In Part 4, we describe four ways in which coregulatory processes can develop atypically. First, we consider passive processes (Part 4a). Second, we examine two ways in which active negative feedback processes can be atypical—first, underresponsiveness (Part 4b), then over-responsiveness (Part 4c). Finally, we consider evidence for how positive feedback can give rise to dysregulatory processes during early caregiver-child interactions (Part 4d).

Finally, in Part 5, we consider the implications of this framework for intervention research (Part 5a), outline goals for future research (Part 5b) and summarise (Part 5c).

# Part 1—Methods—how do we study child– caregiver interaction dynamics?

Using new methods to study development often opens up new thinking and theories for understanding development (Dale et al., 2023). Early research into child-caregiver interactions was mainly based on real-world observations of children and caregivers in different contexts (Bowlby, 2008). In more recent years, a common approach has been to video-tape short caregiver-child interactions, often in the laboratory, and codify them afterwards. Behavioural codings can be based either on global ratings, which measure for instance how sensitive or reciprocal a caregiver was (Feldman, 1998; Leclère et al., 2014). Or, they can be coded by dividing an interaction up into equally sized time windows, coding behaviours within those time windows, and using quantitative analyses to measure caregiver-child interaction dynamics (Cohn & Tronick, 1988). Analyses have examined behaviours across modalities, including eye gaze patterns, facial expressions, head movements, vocal behaviours, manual gestures and noncommunicative postures (Beebe et al., 2016; Jaffe et al., 2001; Wass, Amadó, & Ives, 2022); as well as physiology (e.g. autonomic nervous system activity; McFarland, Fortin, & Polka, 2020).

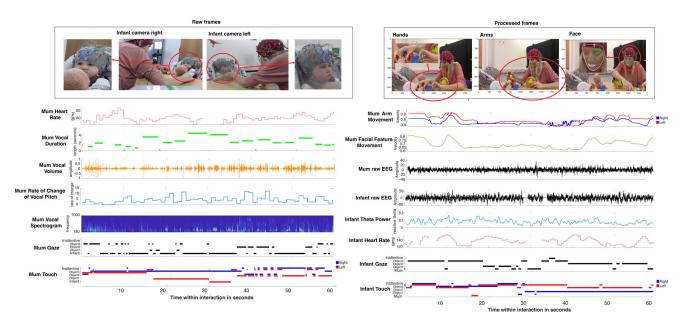
Important theoretical and practical insights into causal mechanisms can also come from intervention studies that target caregiver-child interaction although clinical interventions tend to be relatively broad brush-stroke (e.g. targeting aspects of the caregiver mental health symptoms on their own, as well as the caregiver-child interaction; Smith et al., 2022). This means that, when an intervention is effective, it can be hard to impute to underlying mechanisms.

In recent years, research has expanded how we study parent-child interaction at both ends of the timescale. This is crucial for informing a dynamic systems view of coregulation in development. First, research is increasingly examining the temporally fine-grained organisation of child-caregiver interactions across a range of different modalities (Figure 1). This research, which has been inspired by finegrained video-coding of visual attention and facial affect during face-to-face interactions (Ambady & Rosenthal, 1992; Cohn & Tronick, 1988), uses machine learning to code frame-by-frame changes in vocal behaviours and vocal affect, physical position and hand and head movements (see Figure 1). Researchers are also increasingly recording brain activity concurrently in interacting dyads, using fine-grained measures such as EEG. This high time-resolution approach is practically and theoretically important for reasons we describe below (see methodological challenge #3).

Second, some research is starting to examine the temporally coarse-grained nature of child-caregiver influences by using miniature home wearables to record much larger doses of caregiver-child interactions in home settings using microphones, video cameras, and physiological and neural wearable recording devices (Hollenstein, Tighe, & Lougheed, 2017; Lahnakoski, Forbes, McCall, & Schilbach, 2020; Lazarus, Song, Jeronimus, & Fisher, 2023; Stoop & Cole, 2022; Wass et al., 2019) (Figure 2). Automatic analyses using machine learning classifiers can detect the presence of faces, facial affect, voices, vocal affect, caregiver child contingency and communicative behaviours automatically, opening up the possibility of analysing much larger datasets of parentchild interaction data than have previously been analysed. For example, these new methods allow us to study how interaction dynamics within a childcaregiver dyad can develop and change over days, weeks, months and years (Bornstein & Manian, 2013; Lavelli & Fogel, 2013).

Observing child-caregiver interactions over these diverse timescales is crucial for dynamic systems theory, which studies how micro-level dynamics interactively give rise to macro-level effects (Fogel & Thelen, 1987; Keating, 2004; Thelen & Smith, 1994). It is also important in other ways. For example, realworld child-caregiver interactions take place in 'bursts and lulls', and in real-world settings caregivers are much more often unresponsive to their child (Abney, Dale, Louwerse, & Kello, 2018; Warlaumont, Sobowale, & Fausey, 2022; Yoo, Bowman, & Oller, 2018). Another well-recognised problem (Somers, Luecken, McNeish, Lemery-Chalfant, & Spinrad, 2021) is that it can be hard to elicit certain important aspects of real-world caregiver-child interactions, such as child-caregiver oppositionality, by recording short bursts of 'best behaviour' caregiver-child interaction collected when caregivers are acutely aware of being observed (Granic & Patterson, 2006).

Of course, even with these recent technological advances, several important methodological challenges remain. For example:

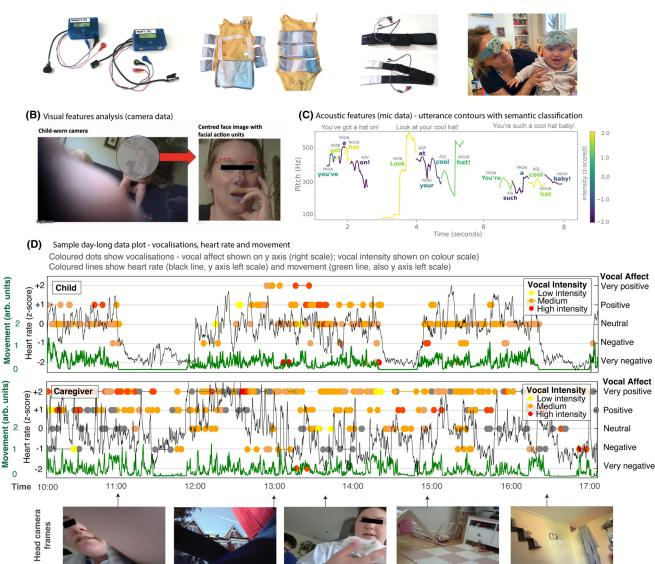


**Figure 1** Sample time-synchronised multimodal raw data obtained from a single 60-s caregiver-child interaction. Top: raw images from the recording cameras (left) and sample processed frames showing the hand positions, arm positions and facial features (right). Left column, top to bottom: caregiver heart rate (during a 60-s sample of the interaction); caregiver vocalisations; caregiver volume of speech; caregiver rate of change of change of vocal pitch; caregiver vocal spectrogram; caregiver gaze; caregiver touch (left/right). Right column, top to bottom (all data show the same 60-s sample as the left column): caregiver arm movement; caregiver facial feature movement; caregiver EEG; infant theta (3–6 Hz) power; infant heart rate; infant gaze; infant touch

Methodological challenge #1: Most research has concentrated on measuring child-caregiver interaction by measuring modalities such as gaze and voice. But research has suggested that, whereas child-caregiver dyads in Western societies tend to primarily interact via gaze, vocalisations and object presentation, dyads in African, Middle-Eastern or Far-Eastern cultures tend to interact more through bodily contact and physical touch (Feldman, Masalha, & Alony, 2006). Future data-driven approaches, such as machine learning and AIbased approaches applied to multimodal interaction datasets (Gilkerson et al., 2017), may help to address problems of cultural bias that can arise from hypothesis-driven approaches in which researchers pre-specify which interaction modality they consider most developmentally relevant (Wang, Chaudhari, & Davatzikos, 2023). Similarly, the majority of published papers examine motherchild interactions, and interactions with fathers and other caregivers are important but substantially under-researched (Feldman, 2007; Robinson, StGeorge, & Freeman, 2021).

Methodological challenge #2: The concept of synchrony has been extensively discussed within caregiver-child interaction (DePasquale, 2020; Feldman, 2007; Thompson, Waters, Beauchaine, & Crowell, 2020). There are, certainly, mechanisms that might give rise to 'true' synchrony (i.e. genuinely co-occurring states) such as actor-observer correspondences (Kingsbury et al., 2019) and common entrainment to environmental rhythms (Hoehl, Fairhurst, & Schirmer, 2020). However, we also know that there are fine-grained time-lagged relationships during interactions, for example, where one partner smiles and the other returns their smile shortly after (Cohn & Tronick, 1988). If we use an approach with too low a time-resolution (such as coding behaviour in 1- or 5-s epochs, or recording brain activity with fNIRS) it is possible for events to appear synchronous where one in fact occurred slightly after the other (Haresign, Phillips, Whitehorn, Goupil, & Wass, 2021). Mechanistically, it is important to differentiate leader-follower relationships (where the behaviour of partner A forwards-predicts partner B without it being true that B predicts A) from true synchrony (where the relationship of partner A to partner B is, by definition, symmetrical). This is important, for example, to distinguish active from passive forms of bidirectionality. To do this, it is often necessary to use multiple methods to study both micro- and macro-level behaviours. Methodological challenge #3: One challenge familiar to readers of this journal is: how do we differentiate active environmental influences on developmental psychopathology (e.g. more anxious caregivers interacting differently with their children, and these interactional differences causing increased rates of psychopathology in the child) from passive genetic linkage (e.g. shared genetic influences might cause the co-occurrence of symptoms of psychopathology in families; Ahmadzadeh et al., 2019; Aktar, Van Bockstaele, Pérez-Edgar, Wiers, & Bögels, 2019; Cheesman et al., 2020)? In the context of caregiver-child dynamics there also exist intermediate positions,

(A) Infant- and caregiver-worn home wearable monitors (heart rate, movement, proximity, GPS, microphone, head cams)



**Figure 2** (A) Pictures of: example home wearable devices; the child- and caregiver-worn clothing; a mother and child wearing head camera; (B) sample frames show an example of the visual features analysis applied to the camera data, in which the facial action units of the caregiver are identified; (C) sample acoustic analysis from the mic data, showing utterance pitch contours with semantic classification; (D) sample day-long data plot showing vocalisations (vocal affect and vocal intensity), heart rate and movement from caregiver and infant. Bottom row: sample time-locked frames from the infant-worn camera

such as the foetal programming hypothesis (Swanson & Wadhwa, 2008), which posits that postnatal behaviour can be influenced by the environment experienced in the womb.

Most of the studies that we have included have not addressed this directly. One approach to doing so would be using a twin study design (Gjerde et al., 2021). Another would be to measure caregiver-child interaction repeatedly across multiple time points and, using a technique such as dynamic structural equation modelling, include genetic risk as a covariate by examining specific alleles that contribute to polygenic risk scores for anxiety but which are not shared between children and caregivers (Birmaher et al., 2022). Other approaches are to study special populations, such as caregivers raising genetically unrelated children (Harold et al., 2013), and interventions that specifically target child–caregiver behaviours to examine the long-term development of symptoms in the child (Smith et al., 2022).

# Part 2—Theory—coregulation and dysregulation

2a Stability, symmetry and asymmetry

In this section, we lay out a theoretical framework for understanding both coregulation and dysregulation within an interacting dyad. We explain how this theory builds on previous work, in three particular ways. First, it conceptualises both regulation and dysregulation within a single dynamical framework,

describing how both passive and active processes can contribute to both regulation and dysregulation (sections 2b/2c). Second, it describes how similar principles can influence development across multiple hierarchical domains (Part 3). Third, it describes four ways in which coregulatory processes can develop atypically (Part 4).

Our framework is couched within dynamic systems theory, which is a flexible mathematical framework for understanding how dynamical systems self-organise, and how stability can emerge from fluidity across multiple timescales (e.g. Fogel & Thelen, 1987; Keating, 2004; Thelen, Kelso, & Fogel, 1987; Thelen & Smith, 1994; Van Geert, 1991). One key concept in dynamic systems theory is that of attractors: that is, absorbing states that "attract" the system from other potential states. In our case, for example, some child-caregiver dyads might get 'stuck' in an argument-where the child says something which angers the caregiver, who then says something which further angers the child and so on (Granic & Patterson, 2006). A single dynamic system can develop multiple attractors, giving rise to a system which is 'multistable' (i.e. stable in a variety of different states). So a dyad might show two stable states which, when they are established, tend to persist for a while-such as 'getting on well' and 'stuck in an argument'. Changes between different attractors are referred to as phase transitions, and manifest as nonlinear changes in the organisational structure of the caregiver-child dyad (Granic & Patterson, 2006). Most dynamic models that have examined the relationship between how stable a state is and how synchronous the childcaregiver dyad is tend to recognise that the two do not necessarily go hand in hand. Total synchrony is not desired; rather, what is important is the flexible ability to synchronise (or enter an attuned state from one of misattunement) when necessary (Ham & Tronick, 2009; Lunkenheimer et al., 2020; Lunkenheimer, Olson, Hollenstein, Sameroff, & Winter, 2011; Tognoli & Kelso, 2014; see also Grumi, Pettenati, Manfredini, & Provenzi, 2022).

The aim of regulation is to maintain an optimal 'critical state' between over- and underexcitation (Shriki et al., 2013; Wass, 2021). Most often we shall describe an optimal, critical state of arousal (defined as activity within the child's Central Nervous System (CNS)), instantiated through brainstem reticular activating systems and primarily through norepinephrine neurotransmitter systems (Colombo, 2001; Pfaff, 2018; Pfaff & Banavar, 2007; Shine et al., 2016; Wainstein et al., 2021). Although it is widely accepted that optimal arousal levels are intermediate (Aston-Jones & Cohen, 2005; Wass, 2021), this idea remains substantially underoperationalised, because to study it we need to measure fluctuations in CNS arousal over long time frames (see Part 1). It is possible, for example, that a child's optimal 'critical state' might differ between settings and tasks

J Child Psychol Psychiatr 2024; 65(4): 481–507

(Gellatly & Meyer, 1992), and that it might change over developmental time as a function of typical developmental change (Duffy, 1957) and/or exposure to atypical early-life environments (as we discuss further in section 5b, below). But our current understanding in this area is limited.

When we consider coregulation within other domains, such as behaviour and affect in section 3, we also assume that the aim of coregulation is to maintain a 'critical state'. But here we take a different approach to defining a critical state, assuming that a 'critical state' is one characterised by the child showing attention (as opposed to inattention), executive control (as opposed to lack of control), and shared engagement with the caregiver (as opposed to disengagement). Again, though, this question of 'what is the aim of coregulation?' remains, while intuitively obvious, still somewhat underoperationalised. See accompanying commentary for further discussion of this point.

Even from birth, infants show some capacity to act by themselves to maintain an optimal 'critical state'. For example, even neonates are thought to have a tendency to close their eyes when overstimulated (Brazelton, 1983). Even at 5 months, infants were more likely to show gaze aversion, which downregulates arousal (Field, 1981), following an experimenter- administered toy removal, which upregulates arousal (Buss & Goldsmith, 1998; Kopp, 1982; Stifter & Braungart, 1995). Other research has examined other putative downregulatory behaviours, such as distraction, self-soothing, calming self-talk and proximity seeking, across typical and atypical development (Doherty-Sneddon, Riby, & Whittle, 2012; Feldman, Dollberg, & Nadam, 2011; Nigg, 2017).

The term coregulation describes regulatory processes that operate through the dynamic, bidireccoordination between two interacting tional partners. This is not the sole aim of caregiver-child interactions: smiles and play, for example, appear not to have a regulatory function (Kidby, Neale, Wass, & Leong, 2023; Murray et al., 2016). But it is central to early development (Feldman, 2006). Early in life, across most systems (such as CNS arousal) children are thought to show lower self-contingency, that is, a lower probability that the prior state or behaviour predicts the current state behaviour (Wass, 2018). (In other words, an average child's mood states (for example) tend to be less stable over the course of the day than an average adult's.) And a number of studies have shown that all childcaregiver interactions are bidirectional (i.e. caregiver influences child and child influences caregiver), but early interactions in particular are *relatively* more asymmetric (Beebe et al., 2016; Phillips et al., 2023; Sander, 1977; Somers, Luecken, et al., 2021). (In other words, the caregiver adapts to a young child relatively more than the child adapts to the caregiver.)

Bidirectional child–caregiver influences operate over a short-term, second-by-second scale; but we shall present evidence showing that they also operate over longer times too—across hours, days, weeks, months and years. These long-term relationships are also bidirectional: atypical child interactive behaviours influence how caregivers behave in response, which influences in turn how the child interacts with the caregiver, and vice versa.

### 2b Regulation

*Passive regulatory processes.* Arousal and affective states are contagious: the arousal state of one partner directly affects and influences that of their partner. In its simplest form, experimental evidence suggests that caregiver  $\rightarrow$  child arousal state contagion can operate even in the absence of caregiver behaviours such as speech and eye contact (Waters, West, & Mendes, 2014), but is facilitated by touch (Waters, West, Karnilowicz, & Mendes, 2017).

The contagion of arousal and affective states can influence passive regulatory processes in two ways. First, as described above, caregiver arousal and affective states tend to be inherently more stable than those of a young child (e.g. Beebe et al., 2016; Lavelli & Fogel, 2013). Caregiver states can influence child states directly through a process described as 'buffering', whereby caregivers' more stable states create a downregulatory influence when the child's state is high and an upregulatory influence when the child's state is low; and, through that, create increased stability in the child (see Figure 3A).

The second way in which passive regulatory processes are thought to operate during early development is through the child 'piggybacking' on the caregivers' stable physiological rhythms until they show similar physiological rhythms themselves (Figure 3B; Feldman, 2006; Stern, 2018; Wass et al., 2022). For example, caregivers follow daily sleep-wake cycles, and because of these they will tend to be more likely to be at home, to darken the house, and to be less interactive with their child at night. Even though these behaviours do not take place in response to the child, they nevertheless influence the child. Thus, caregivers' own, naturally occurring physiological rhythms will tend to create similar physiological rhythms in a child (Davis, Parker, & Montgomery, 2004; Feldman, 2006; Spagnola & Fiese, 2007). Similar principles are also thought to contribute to the development of physiological rhythms on other timescales as well (Feldman et al., 2011; Hofer, 2013). And, as we shall describe in Part 3 below, passive regulatory processes also influence coregulation and development in other domains, such as attention and executive control.

Active regulatory processes. In addition to passive processes, there also exist active processes through which one partner (e.g. the caregiver) actively changes their behaviour in response to changes in the other partner (the child). Just as has been discussed in the context of self-regulation (Evans & Stanovich, 2013; Nigg, 2017), the behavioural adaptation of one partner to another can either be reactive, automatic responses that are hard to inhibit (such as closing one's eyes when overstimulated (selfregulation) or picking up a crying child (coregulation)); or, they can be voluntary, effortful processes (such as controlling one's breathing rate (selfregulation) or using metacognitive language to a child (coregulation)). In active coregulation, changes in one partner away from the 'critical state' induce compensatory changes in the other partner whose effect is to move the first partner back closer towards the 'critical state' (Atzil, Gao, Fradkin, 85 Barrett, 2018; Hollenstein, 2015; Zhang et al., 2022). This process is known as allostasis, which is the active process through which homeostasis is maintained (Cannon, 1929; McEwen & Wingfield, 2003; Ramsay & Woods, 2014: Sterling, 2012; see Figure 4A). For example, an increase in child arousal might be followed by a child distress vocalisation, which might be followed by a change in caregiver behaviour (such as picking up the child and singing to them), which is followed by a reduction in child arousal (Ham & Tronick, 2009). As describe below, microanalytic behavioural we methods have shown that, across different domains and modalities, the form of the response (i.e. the attunement of the response to the child's current state) is most important for in-the-moment regulation and later developmental outcomes.

But how, though, should I change my own state in order to influence my partner? For example, how should I react if my child falls over, hurt themselves and then start to cry, causing an increase in their physiological arousal? Should I decrease my own arousal, to 'set a good example'? Or should I increase my own arousal to match theirs, to empathise? The former process is known as negative feedback, through which changes in one partner induce compensatory changes of the opposite effect in the other partner, in order to counteract that effect (Beebe et al., 2016; Carver & Scheier, 2008). The latter process is known as positive feedback, through which changes in one partner induce changes in the same direction in the other partner.

We shall argue that, for both arousal and attention, optimal responses can include a mixture of positive and negative feedback. For example, caregivers in naturalistic settings show an increase in their own arousal time-locked to increases in child arousal, and to child distress vocalisations; the more caregivers upregulate arousal in response to child distress, the faster the child calms (Perapoch Amadó et al., in press; Wass et al., 2019; Wass, Phillips, Smith, & Goupil, 2022). This is consistent with other research suggesting that caregivers calm infants more effectively if they first get up and walk while

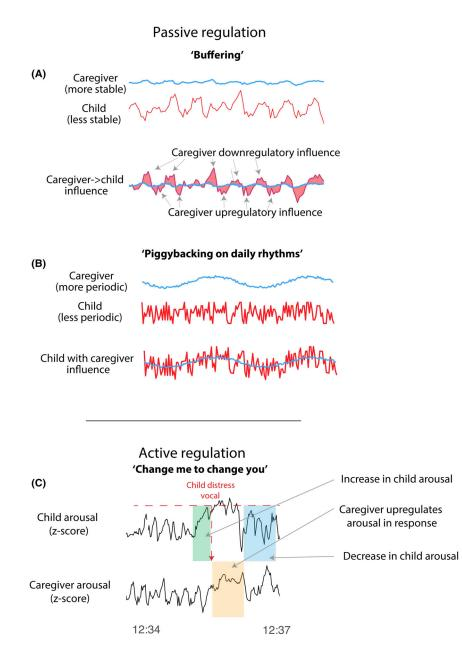


Figure 3 (A) passive regulation via 'buffering', through which more stable states in one partner (e.g. the caregiver) create a downregulatory influence when the child's state is high and an upregulatory influence when the child's state is low, (B) passive regulation via 'piggybacking on daily rhythms', through which one partner's (e.g. the caregiver's) naturally occurring rhythms will tend to create similar rhythms in a child, (C) active regulation, through which one partner (e.g. the caregiver) actively changes their behaviour in response to child distress

calming the child before sitting—compared to when they remain sitting throughout (Esposito et al., 2013; Ohmura et al., 2022). This is a mixture of first positive and then negative feedback. Similarly, when we discuss coregulation and attention in section 3, we shall review evidence suggesting that, in response to child inattention, caregivers first upregulate their own salience (e.g. the pitch inflexion patterns in their voice), and then downregulate them when the child becomes attentive (Phillips et al., 2023). Again, this is a mixture of first positive and then negative feedback.

Over time, these short-term interactive dynamics are thought to affect the long-term development of the

caregiver-child relationship. Although early shortterm influences are mainly (but not exclusively) unidirectional—the caregiver responds to the child more than vice versa—these long-term influences are bidirectional (Beebe et al., 2016; Fogel, 2017; Hollenstein, 2015; Lunkenheimer et al., 2020; Smith & Gasser, 2005; Yu & Smith, 2017). We shall present evidence indicating how the caregiver's way of responding to the child determines how the child communicates with the caregiver; and how the child responds to the caregiver determines how the caregiver responds to the child. In this perspective, rather than conceptualising interactions as chains of signals and responses, interdyadic co-ordination is

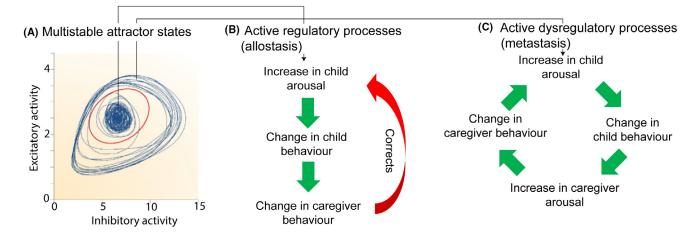


Figure 4 Schematic illustrating multistable interaction dynamics. (A) a state-space plot, illustrating possible bistable attractor states; (B) schematic illustrating the first possible stable attractor state—increases in child arousal induce compensatory changes in adult behaviour which correct for the changes in child arousal (allostasis/negative feedback); (C) schematic illustrating the second possible attractor state —increases in child arousal induce changes in adult behaviour which amplify the changes in child behaviour (metastasis/positive feedback)

considered a complex, hierarchically nested system, characterised by a dynamic, interdyadic flow of information between levels and across systems (Cole et al., 2020; Fogel, 2017; Knoblich & Sebanz, 2008; Smith & Gasser, 2005; Yu & Smith, 2012, 2017).

# 2c Dysregulation

*Passive dysregulatory processes.* The same two mechanisms that drive passive regulatory processes also drive passive dysregulatory processes (Figure 3A, B). First, because arousal and affective states are contagious, in conditions where a caregiver's arousal states are unstable, this will directly cause more unstable states in the child (the opposite of the buffering/inertia illustrated in Figure 3A). Second, in settings where adult arousal changes are less periodic (e.g. where sleep–wake cycles in the caregiver are unstable (Boivin, 2000)), this may also affect the development of diurnal rhythms in the child (i.e. the opposite of the processes illustrated in Figure 3B).

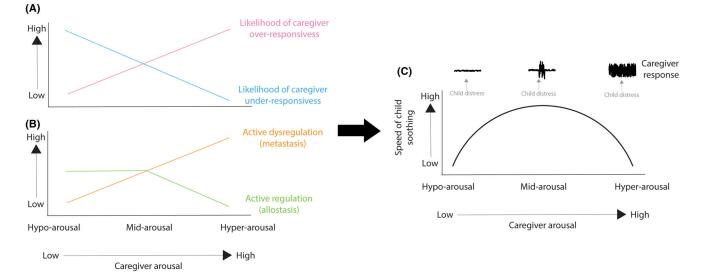
Active dysregulatory processes. Active dysregulatory processes are the opposite of the allostatic mechanisms described above. They are processes through which changes that move a child away from the optimal 'critical state' induce active changes in adult behaviour whose effect is to move the child still further from the 'critical state' (Granic & Patterson, 2006). We have coined the term 'metastatic' to describe these processes, as the opposite of 'allostatic' (Wass, 2023).

There are many possible examples of this in developmental psychopathology. For example, an increase in child arousal might cause an increase in child oppositional behaviour, which causes an increase in caregiver arousal, which causes the caregiver to shout at the child, which causes a further increase in child arousal (see Figure 4C; Lunkenheimer, Ram, Skowron, & Yin, 2017; Reid, Patterson, & Snyder, 2002). Because this pattern is self-reinforcing, in the sense that an initial increase in child arousal triggers a series of events that each increase child arousal still further, it gives rise to an attractor, that is, an absorbing state that "attracts" the system from other potential states (Granic & Patterson, 2006). As we describe below, these types of active dysregulatory processes have been documented in the context of conditions such as maternal anxiety and child ADHD.

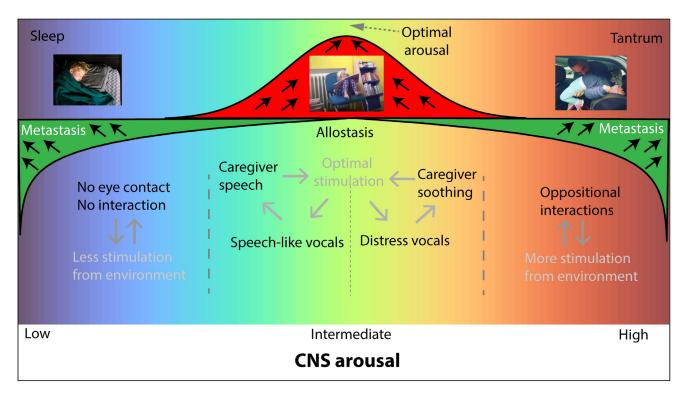
Just as we described above how active regulatory processes can involve a mixture of both positive feedback and negative feedback, so active dysregulatory processes can also involve both positive and negative feedback. For example, a caregiver might respond to a child starting to shout either by shouting back at them, or by pointedly ignoring them. Both of these are active dysregulatory processes, insofar as they are changes in adult behaviour that occur in response to child behaviours, but which have the effect of moving the child further from their 'critical state'. But shouting at a child is positive feedback, insofar as it involves the caregiver matching their state with the child's; whereas ignoring a child is negative feedback, insofar as it involves the caregiver moving their own state further from the child's.

The attractors we have discussed thus far explain how self-sustaining dynamics can develop over a time frame of seconds, minutes or hours. But dynamic systems theory can also explain how the same mechanisms can also develop into recurrent patterns that become increasingly long-lasting and predictable over weeks, months and years. Below, we shall describe how active regulatory processes (e.g. the child cries, and the caregiver comforts them) may contribute to the development of attachment. Coercion theory focuses on active dysregulatory processes, and how they develop over time (Patterson, 2002; Reid et al., 2002). It focuses on how behavioural contingencies can explain how parents and children mutually "train" each other to behave in ways that increase the probability that children will develop aggressive behaviour problems and that parents' control over these aversive behaviours will decrease.

Although we have described active dysregulatory processes by focusing on arousal and affect, it is likely that similar patterns also explain coregulatory



**Figure 5** Schematic illustrating the relationship between: (A) the likelihood of the caregiver producing any response at all in response to child distress—we predict that under-responsiveness will decrease with increasing caregiver arousal, and that over-responsiveness will increase; (B) the likelihood that the caregiver's response will be appropriate, that is, that it will give rise to active regulation versus active dysregulation— we predict that active regulation will become less common at elevated hyperarousal. (C) Together, the two factors shown in (A) and (B) may create a U-shaped relationship, such that the likelihood of a caregiver arousal producing an effective calming response in reaction to child distress is greatest when the caregiver is at intermediate arousal, and lower when the caregiver is at low or elevated arousal



**Figure 6** Schematic illustrating key thematic themes developed in this article. When an individual is close to their intermediate 'critical state', they use allostatic interactive mechanisms to maintain a critical state, for example, by using techniques such as distress vocalisations to decrease CNS arousal following hyperactivity, or speech-like vocalisations to elicit caregiver speech interactions to avoid falling into hypoarousal. Further from the 'critical state', however, allostastic mechanisms fail and 'metastatic', dysregulatory mechanisms develop which actively prolong increases and decreases in arousal, for example, by oppositional child–caregiver interactions which act both a consequence and a cause of increased CNS arousal within a child–caregiver dyad (Lunkenheimer et al., 2017; Wass, 2023)

processes in other domains, such as attention. For example, children's behaviours are influenced by caregiver speech: when they are engaged with an object, then caregiver object-related speech increases, which further engages child attention (Anderson, Seemiller, & Smith, 2022). (An active regulatory process.) But it is also possible that dysregulated behaviour may also develop attractor dynamics: an inattentive child may be more likely to elicit high levels of parental expressed emotion, which increases child stress, which causes further inattention. (An active dysregulatory process.)

# 2d Interactions between active and passive processes

Thus far, we have talked about the distinction between active processes (where one partner actively changes their state in response to changes in their partner) and passive processes (in which the simple presence of one partner in one state influences their partner). It is also important to note, though, that these two processes are not entirely independent. For example, the preexisting state of one partner (e.g. the state that a caregiver is in before an expression of child distress) systematically influences how they respond to child distress when it occurs. Although evidence in this area is lacking (see Part 5), we predict a U-shaped relationship between caregiver arousal and the likelihood of them producing an effective calming response (Figure 5C). And we can further speculate that this U-shaped relationship may be created by a combination of two factors. The first is the likelihood of the caregiver producing any response at all in response to child distress—which might increase with increasing caregiver arousal (Figure 5A; cf Aston-Jones & Cohen, 2005; Wass, 2021). The second is the likelihood that the caregiver's response will be appropriate, that is, that it will give rise to active regulation versus active dysregulation (using the terms defined above). We speculate that, at high arousal, it is more likely that the caregiver response will give rise to active dysregulation (Figures 5B and 6).

### Glossary

Active influence – processes through which one partner 2 actively changes their state in response to changes in partner 1; and, through that, influences partner 1.

*Allostasis* – the active process by which homeostasis (i.e. internal, physiological equilibrium) is maintained by an organism. This is normally achieved through negative feedback.

*Critical state* – an optimal level of brain/behaviour activity, intermediate between underactivity and overactivity (Shriki et al., 2013).

*Contagion* – a mutually amplificatory, positive feedback interaction that moves the child away from the critical state.

*Contingency* – behaviours which occur conditional to the behaviours of the other party (Beebe et al., 2016).

*Coregulation* – regulatory processes that operate through the dynamic, bidirectional coordination between two interacting partners.

*Metastasis* – the opposite of allostasis. Active processes through which increases and decreases are not corrected for but instead become progressively amplified over time, leading to disequilibrium (Wass, 2023).

Negative feedback – the diminution or counteraction of an effect by its own influence on the process giving rise to it, for example, when a high level of a particular hormone inhibits the further secretion of that hormone.

Ostensive cues – signals from a communicator to generate an interpretation of communicative intention in an addressee (Csibra & Gergely, 2009).

*Passive influence* – processes through which the presence of one partner in a particular state shifts the other partner into the same state.

*Positive feedback* – the opposite of negative feedback. A process that occurs when a shift away from the critical state triggers further reactive changes away from the critical state, for example when a high level of a particular hormone causes further secretion of that hormone.

*Regulation* – the ongoing, dynamic and adaptive modulation of internal state (emotion, cognition) or behaviour, mediated by central and peripheral physiology (Nigg, 2017).

Synchrony – a zero-lag, simultaneous relationship: for example, 'at times when A is high, B is also high' or 'at times when A is high, B is low'. Unlike entrainment, synchrony is undirected:  $A \rightarrow B$  is indistinguishable from  $B \rightarrow A$ .

# Part 3—Hierarchies across domains

In part 2 we explained how regulation and dysregulation can both operate through active and passive processes. In this section, we describe how these principles can influence development across a range of different levels. To illustrate this, we consider first the coregulation of CNS arousal; then affective states and sociocommunicative development; then attention, executive control and metacognitive awareness. This process, through which similar principles influence development across a range of different levels, has been characterised as a hierarchically nested, vertically integrative elaborative process (Geva & Feldman, 2008; Stern, 2018). These different domains are partly developmental, in the sense that early development in one domain influences subsequent development in later-developing, 'higher order' domains (Geva & Feldman, 2008). But it is not exclusively developmental: there is also evidence that 'higher order' domains such as executive control are present in trace elements from birth (Hodel, 2018; Wass, 2021), and 'lower order' domains such as CNS arousal regulation remain active even in adulthood. The list of domains that we consider is illustrative and not exhaustive.

# 3a CNS arousal

Our arousal/regulatory systems involve a network of brain regions from the brainstem to the forebrain via the hypothalamus and the thalamus (Pfaff, 2018), as well as neurotransmitter systems including noradrenaline (norepinephrine) and acetylcholine (Aston-Jones & Cohen, 2005). These brain regions are some of the earliest to become functionally mature (Wass, 2021).

Many arousal/regulatory systems develop periodic, cyclic organisation through early life, across a range of timescales—including feeding and digestion, sleep and vigilance transitions, respiration, vagally mediated heart rate variability, and so on (Feldman, 2006; Robertson, 1993; Wass et al., 2022). It is commonly thought that these influence the child via passive processes (Feldman, 2009; Geva & Feldman, 2008; Stern, 2018), which include both direct influences (a caregiver's arousal directly influencing a child's and vice versa), and indirect influences (caregivers directly structure a child's environment by providing daily routines-through feeding, turning off the lights at night-time, and so on (Spagnola & Fiese, 2007)). Importantly, though, although they are much discussed in the literature, the evidence base supporting the existence of these long-term passive influences is relatively sparse. This is mainly due to the practical difficulties in recording large-scale datasets from caregivers and children, and due to the impossibility of obtaining adequate controls (e.g. children growing up without caregivers).

In addition to passive regulatory processes, there is also evidence for active regulatory influences on CNS arousal. For example, long-term physiological recordings suggest that peak moments in naturally occurring child arousal during the day reliably elicit peaks in caregiver arousal in response (Wass et al., 2019). The opposite pattern is not observed, indicating an asymmetric relationship. The more caregivers upregulate their own arousal in response to child distress, the faster the child calms during the minutes afterwards (Perapoch Amadó et al., in press; Wass et al., 2019). As we described in section 2 above, this optimal response is a mixture of positive and negative feedback: the caregiver first increases their own arousal in response to increases in child arousal, before subsequently reducing it. Often these arousal peaks trigger proximity-seeking behaviours, such as vocalisations—as we describe in the next section.

In addition to these passive and active *regulatory* influences, there is also evidence for passive and active *dysregulatory* influences on CNS arousal with child–caregiver dyads, as we describe further in Part 4 below.

# 3b Affective states and sociocommunicative development

Infants use sociocommunicative signalling to communicate to a caregiver when they are upset and need support. Early in development, the link between arousal and communicative behaviours is strong. For example, microbehavioural analyses of day-long home recordings show that 10-month-old infants are very likely to cry when they are aroused (Wass et al., 2019, 2022); and that these cries reliably elicit coregulation, including reductions in caregiver-child proximity and increases in caregiver-child arousal synchrony, that are followed by subsequent decreases in child arousal (Perapoch Amadó et al., in press; Wass et al., 2019, 2022; Yoo, Bowman, & Oller, 2018). Speech-like vocalisations also occur around elevated child arousal; but whereas cries lead to decreases in arousal, speech-like vocalisations lead to sustained increases in child arousal, and to an increased rate of speech-like vocalisations in response (Wass et al., 2022). When caregivers respond consistently and contingently to modulations in child behaviour, this increases the amount and complexity of their communicative cues over the duration of an interaction (Goldstein & Schwade, 2008; Miller & Gros-Louis, 2013).

By adulthood, however, there is no longer such a strong connection between arousal and sociocommunicative behaviours. Caregiver speech appears not to be attuned to the caregiver's own arousal (in contrast to primate work, where it remains coupled even in adulthood (Zhang & Ghazanfar, 2016)). When they are with their child, however, caregiver speech is attuned to the child's arousal (Wass et al., 2022), pointing to an asymmetric process through which children influence caregivers during early interactions more than vice versa.

These findings show how active coregulatory processes—a child getting upset, signalling that to the caregiver and the caregiver changing their behaviour in response—can drive a connection between CNS arousal and social communication. This link is not present within an individual; it is only seen when we consider an interacting child– caregiver dyad as a discrete system. The connection between arousal and social communication is strong during early development, when it is needed, but becomes progressively less strong over time.

As we discuss further in Part 4, below, there is also evidence that this relationship between arousal and social communication can develop atypically in a number of different ways. Atypical behaviours from one member of the dyad lead gradually, over time, to compensatory changes in the other member of the dyad (Beebe et al., 2016; Lavelli & Fogel, 2013; Stern, 2018). For example, there is evidence that long-term conditions such as depression (which is often associated with hypo-tonicity) and anxiety (which is often associated with hypertonicity) affect child-caregiver interactions. As we describe in Part 4, hypotonicity is generally associated with underresponsiveness, and hypertonicity with overresponsiveness, along with an increased likelihood that the response will lead to dysregulatory (metastatic) processes (Figure 5).

There is also evidence that, when caregivers are unresponsive, this can over time affect how a child communicates with their caregiver. For example, some evidence suggests that the children of unresponsive caregivers (operationalised by measuring how caregiver's arousal changes around negative child vocalisations) are more likely to 'overcommunicate' their arousal fluctuations—that is, to produce intense negative vocalisations at times when their own arousal is lower (Wass et al., preprint)—a phenomenon perhaps best described as 'shouting to be heard'. Over time, these atypical child behaviours in turn most likely affect the caregiver's responsiveness, for example, by making them even less likely to respond to their child.

This relationship between arousal coregulation and the long-term development of sociocommunicative behaviours is most well-studied within the context of the development of child–caregiver attachment. Qualitative early observations suggested that social communicative behaviours (such as cries) tend first to be directed indiscriminately, before becoming increasingly directed towards a preferred figure over time (Ainsworth, 1979; Bowlby, 2008). These observations also suggested that it is active regulatory processes, as opposed to passive processes (such as the caregiver simply being present and providing routine 'caretaking' tasks such as feeding), that drive the development of child-caregiver attachment (Ainsworth, 1979; Bakermans-Kranenburg & van Ijzendoorn, 2011).

A number of studies have examined how finegrained interactive behaviours during laboratory interactions associate with child-caregiver attachment. As expected, these have suggested that underresponsive caregiver-child dyads tend to develop insecure attachment. They have also suggested, though, that over-responsive caregiver-child dyads also develop atypical attachment, pointing to an optimal mid-range of interactivity during social communication (Beebe et al., 2011, 2023; Lavelli, Stefana, Lee, & Beebe, 2022; Lemus, Vogel, Greaves, & Brito, 2022; McFarland et al., 2020; Mitsven et al., 2022). For example, Jaffe et al. (2001) examined microsecond vocalisation and pause rhythms in 88 mother-infant and stranger-infant pairs and found that mid-range interactional vocal contingency at 4 months predicted secure attachment at 12 months, while both high and low contingency predicted insecure attachment. Investigation of other multimodal behaviours shows a more complex picture, with differences in interactional contingency of facial affect, spatial approach/avoid patterns, spatial intrusion, mothers' affectionate touch, infant touch and visual attention of both caregiver and infant associating with different attachment styles (Beebe et al., 2010; Khoury et al., 2022; Lyons-Ruth, Yellin, Melnick, & Atwood, 2003; Mitsven et al., 2022; Prince et al., 2021).

There remain, however, a number of important but unanswered questions about how arousal coregulation affects the development child-caregiver social communication and attachment. For example, the available literature covers active regulatory processes (i.e. how one partner responds to another during a laboratory interaction); but we understand very little about long-term passive regulation. In Part 2 above we discussed, for example, how caregiver arousal stability can affect child arousal, both through the caregiver 'buffering' the child's arousal fluctuations and through the child 'piggybacking' on a caregiver's daily rhythms (see Figure 3). We understand very little about how these passive regulatory influences can affect the development of social communicative behaviours and attention. And little research has examined whether under-responsivity within a caregiver-child dyad specifically affects the longterm development of that child-caregiver relationship (as predicted based by Bowlby and Ainsworth), or whether it affects the child's relationships with all adults with whom they interact (Thompson, Waters, Beauchaine, & Crowell, 2020).

# 3c Attention, executive control and metacognitive awareness

When adults and children jointly attend towards the same object during shared play, children's attention

durations are longer than towards objects that they attend to on their own (Yu & Smith, 2016). Child attention durations are also longer overall during joint, compared to solo play (McQuillan, Smith, Yu, & Bates, 2020; Wass et al., 2018). In this section, we describe how coregulatory processes can give rise to higher order functions, such as attention, executive control and metacognitive awareness.

Evidence suggests that child-caregiver attention coregulation operates through a combination of passive and active regulatory processes. Passive regulatory pathways exist because caregivers are naturally more goal-directed and attentive for longer periods, and children follow multimodal cues from the caregiver to 'piggyback' on the caregiver's shifting attention patterns. One study examined intra- and interdyadic associations between caregiver and infant touch and visual attention. It found that infants rarely used the focus of the adult's gaze to follow their attention (Yu & Smith, 2013). Instead, infant attention was strongly associated with the hand actions of both partners, and coupling between their attention, and the adult's hand actions markedly increased where infants followed their partner's attention towards an object (see also Custode & Tamis-LeMonda, 2020; Franchak, Kretch, & Adolph, 2018; Yu & Smith, 2017).

In addition to these passive regulatory pathways, there is also evidence for active regulation. Just as with the social communicative behaviours discussed in the previous section, there is evidence that these active regulatory influences on attention are relatively more asymmetric (caregivers adapting to children, more than vice versa), but become less asymmetric over time. For example, recent research that recorded dual EEG and behavioural microdynamics has documented how caregivers dynamically modulate their gaze behaviour and vocal behaviour contingent on moment-by-moment variability in the child's behaviour, and how these relationships become less asymmetric over time (Phillips et al., 2023). Extensive evidence also shows that children are behaviourally and neurally highly responsive to when a caregiver responds contingently to them (Murray & Trevarthen, 1986; Phillips 2021; Tamis-LeMonda, Kuchirko, et al., & Song, 2014) showing the importance of active attention regulation.

The exact mechanisms that guide how caregivers actively respond to children during shared interaction appear similar to the 'capture, then hold' mechanisms described for arousal coregulation. Caregivers respond to decreases in child attention by making themselves more salient (e.g. by increasing the rate of modulation of the voice); but then, when children's attention is re-engaged, they downregulate their salience (Phillips et al., 2023) and use other modalities such as task-related caregiver talk to actively prolong child attention durations (Slone, Abney, Smith, & Yu, 2023; Suarez-Rivera, Smith, & Yu, 2019). As with arousal regulation, this suggests that active attention regulation involves a mixture of first upregulating to match the child's state (positive feedback) and then downregulating (negative feedback).

Just as with arousal and social communicative development, research suggests that atypical attention behaviours in one member of the dyad lead over time to compensatory atypicalities in the other partner. For example, one study found that infants with shorter look durations during solo play paid attention to objects with their caregiver for longer where caregiver inputs were faster and more frequent (Parrinello & Ruff, 1988).

Just as in the last section we discussed how coregulation of arousal contributes to social communicative development, so there is also evidence that social communicative development contributes to attention coregulation. Caregiver speech and in particular, contingent caregiver vocalisations (i.e. those that occur specifically in reaction to an attention shift from the child) are especially predictive of child attention and learning (Goupil et al., 2023; Mason, Kirkpatrick, Schwade, & Goldstein, 2019; Suarez-Rivera et al., 2019). This shows how sociocommunicative development and attention development are inter-related.

Similarly, evidence also points to effects in the opposite direction: that atypical coordination of attention during social interaction can disrupt interdyadic processes important to the development of social communication. For example, one study examined children aged 2-3 years with an ASD diagnosis and found that contingent responsivity by the caregiver to the infant's attention associated with better language development, but only among children with lower language scores (Haebig, McDuffie, & Ellis Weismer, 2013). Another study found that toddlers at elevated likelihood of ASD who are hyporeactive to sensory stimuli have poorer communication skills, but that the relationship between hyporeactivity and later language development was significantly mediated by caregiver responsiveness, assessed on global rating scales (Grzadzinski et al., 2021).

Metacognitive awareness. A number of authors have discussed how active coregulatory processes may also drive the development of emotional selfawareness and self-control. For example, Trevarthen discusses a shift from primary intersubjectivity whereby the self is linked to the other by way of other-centric participation—to secondary intersubjectivity, characterised as self-in-the-presence of other, when the child is perceiving, thinking or acting alone but in the physical proximity of a caregiver (Stern, 2018; Trevarthen, 1979). Tronick refers to this as a "dyadic state of consciousness" (Tronick et al., 1998). The caregiver, by contingently responding to the child, contributes to the child's developing sense of agency and self-concept ("it was me that triggered that response"; Feldman, Greenbaum, & Yirmiya, 1999; Fotopoulou & Tsakiris, 2017).

Understanding these pathways may be crucial for understanding many of the long-term pathways we discuss in this article-such as understanding how increasing children's awareness of their communicative behaviours affects the behaviours and intentions of an interacting partner (Feldman, 2007; Perlman, Lunkenheimer, Panlilio, & Pérez-Edgar, 2022; Smith & Breazeal, 2007; Thompson et al., 2020). There is some indirect evidence in favour of this possibility. For example, caregivers' contingent vocal responses to their infants' communicative behaviours at 2 months associated with increased attempts by the child to re-engage their caregiver during the still-face paradigm where the caregiver ceases interacting with the child (Bigelow & Power, 2016, 2022). By 5 months, mirroring of infant facial affect during free-play is most predictive of directive bids by the infant to re-engage the adult (Bigelow & Power, 2016). However, direct empirical evidence in favour of these suggestions is currently lacking, because it is hard to measure metacognitive states accurately during early development (Goupil & Kouider, 2019).

### Part 4—Atypical coregulatory dynamics 4a Passive processes

As we described in Part 2, passive regulatory influences may operate through two pathways: first 'buffering', whereby (for example) caregivers' more stable states create a downregulatory influence when the child's state is high and an upregulatory influence when the child's state is low; and, through that, create increased stability in the child (see Figure 3A). And second, through the child 'piggybacking' on the caregiver's stable physiological rhythms until they show similar physiological rhythms themselves (Figure 3B).

It is likely that both of these processes are atypical in dyads where the caregiver's behaviours are more unpredictable (Beebe et al., 2016; Davis et al., 2017, 2022; Glynn & Baram, 2019). There is evidence from short face-to-face interactions that caregivers and children whose facial expressions are more unpredictable are more likely to coordinate strongly with the partner's facial affect, suggesting that individuals who are more loosely self-organised are more open to the influence of that partner (Beebe et al., 2016). This suggests that, over short time frames at least, active regulation may be stronger in dyads where the caregiver is more unpredictable. Over longer time frames, however, it seems likely that unstable caregiver states would impede the processes of buffering and piggybacking that we have described, leading to passive influences on child dysregulation. However, this idea remains

4697610, 2024, 4, Downloaded from https://acamh.onlinelibrary.wiley.com/doi/10.1111/jcpp.13960 by Test, Wiley Online Library on [10/04/2024]. See the Terms and Conditions (https://onlinelibrary.wiley.com/terms-and-conditions) on Wiley Online Library for rules of use; OA articles are governed by the applicable Creative Commons License

under-researched, due to the practical difficulties of making long-term large-scale recordings to test it.

A small number of studies have, though, examined how regular, fine-grained periodic changes in one partner influence the other partner during short faceto-face interactions in the laboratory. For example, preterm children show less contingent patterns of changes in facial expression during face-to-face play. These associated with weaker associations between changes in the child's facial expressions and changes in the mother's, which are thought to reflect disruptions in the biological underpinnings of social engagement (Lester, Hoffman, & Brazelton, 1985). Less periodic child facial affect also associated with reduced caregiver-child synchrony during tabletop play in the laboratory (Feldman, 2006).

# 4b Active processes—under-responsiveness

In addition to passive dysregulation, there are also a range of different ways in which one partner can respond atypically to the other during shared interaction, disrupting active regulatory mechanisms. For example, depressed caregivers are less responsive to child signals than caregivers without depression (Bernard, Nissim, Vaccaro, Harris, & Lindhiem, 2018), less likely to engage in mimicry (Salazar Kämpf & Kanske, 2023), and display more neutral and negative and less positive affect (Campbell, Cohn, & Meyers, 1995). Seven-month-old infants in multiproblem families—including high levels of depression -had low interactive behavioural contingency (Ham & Tronick, 2009) and less affective synchrony with the child. Other studies have shown that depressed caregivers touch their children less frequently, and show less spontaneous positive affect (Beebe et al., 2008; Brazelton, Koslowski, & Main, 1974; Feldman, 2007; Field, Healy, & LeBlanc, 1989; Jaffe et al., 2001; Quiñones-Camacho, Whalen, Luby, & Gilbert, 2023). Importantly, though, caregivers with depression do not show reduced responsiveness across all modalities; rather, they show underresponsiveness in some modalities and overresponsiveness in others (see section 4c below).

As we discussed in Part 3, atypical caregiver behaviour can contribute to the development of atypical child behaviour over time. For example, children raised in chaotic households, where caregivers are less responsive (Geeraerts, Backer, & Stifter, 2020; Song, Miller, Leung, Lumeng, & Rosenblum, 2018; Vernon-Feagans, Willoughby, & Garrett-Peters, 2016), are more likely to overcommunicate arousal fluctuations (Wass et al., preprint).

Child under-responsiveness can, over time, also affect caregivers' active regulatory behaviours (Geva & Feldman, 2008). For example, caregivers of preterm children may compensate for under-responsive child behaviour by increasing coregulatory support, a style that has been characterised as intrusive

J Child Psychol Psychiatr 2024; 65(4): 481-507

(Forcada-Guex, Pierrehumbert, Borghini, Moessinger, & Muller-Nix, 2006) and yet may be appropriately adaptive to children's needs. For example, examining the attentional, affective, and emotional responsiveness of mothers and 4-month-old children during a home interaction, mothers of pre-term children were more likely than mothers of full-term controls to vocalise, to smile, and look at their infant following a vocalisation and to respond to infant fusses (Barratt, Roach, & Leavitt, 1992; Reissland & Stephenson, 1999).

Similarly, infants developing ASD aged 12 months respond less often to their name being called, and look less frequently towards their caregiver during social interactions (Wan, Green, & Scott, 2019). Concomitant difficulties in initiating episodes of joint attention also develop over the first two years (Jones, Gliga, Bedford, Charman, & Johnson, 2014): in naturalistic, free-flowing interactions, 12-month-olds at elevated likelihood of developing ASD use fewer vocalisations and gestures to direct their adult partner's attention (Yoshida, Cirino, Burling, & Sunbok, 2020), combine gestures with vocalisations less often (Leezenbaum, Campbell, Butler, & Iverson, 2014), and produce fewer speech-like vocalisations (Warlaumont, Richards, Gilkerson, & Oller, 2014). Early atypical social orienting and joint attention has been shown to caregiver-child interactions disrupt (Wan et al., 2019). For example, during triadic interactions, caregivers of children at elevated likelihood of ASD produce utterances with more directive content (Woolard et al., 2022), show fewer contingent responses to their children's vocalisations (Edmunds, Kover, & Stone, 2019), and receive lower overall ratings of responsivity on global rating scales assessing interaction dynamics (Wan et al., 2019). Some studies have also demonstrated the opposite effect, with caregivers of children at elevated likelihood of developing ASD showing more contingent responding to their infant's gestures, possibly indicative of compensatory behavioural strategies by the caregiver (Leezenbaum et al., 2014). Supporting the causative role of child atypicality in driving impaired interdyadic process, child behaviours, rather than caregiver interaction styles at 12 months, predict later ASD diagnosis (Wan, Green, & Scott, 2019), and reduced production of speech-like vocalisations among children with autism associates with fewer contingent responses to these vocalisations by the caregiver (Warlaumont et al., 2014).

### 4c Active processes—over-responsiveness

fMRI evidence indicates that anxious caregivers show hyperreactivity to negative cues in regulatory neural circuits (e.g. prefrontal cortex), while the ERP literature points towards hyperreactivity to, and sustained processing of, neutral infant cues (Yatziv, Vancor, Bunderson, & Rutherford, 2021). Home studies have suggested that anxious caregivers tend to overrespond to small-scale physiological changes in their child (Smith et al., 2023), relative to depressed and control caregivers (Beebe et al., 2008; Granat, Gadassi, Gilboa-Schechtman, & Feldman, 2017), and to show higher behavioural synchrony with their children during laboratory-based interaction (Doba et al., 2022; Granat, Gadassi, Gilboa-Schechtman, & Feldman, 2017; Lemus, Vogel, Greaves, & Brito, 2022). This is consistent with findings that higher levels of caregiver-child synchrony are observed in 'high-risk' samples (e.g. high socioeconomic risk; Suveg, Shaffer, & Davis, 2016). Higher synchrony levels in these contexts have been associated with poorer child selfregulation outcomes (DePasquale, 2020).

During early childhood, caregivers with anxiety are thought to adopt an overloaded, highly stimulating interactional style, consisting of more frequent caregiver expressions (e.g. infant-directed speech and positive facial expressions; Feldman, 2007; Granat et al., 2017; Murray et al., 2008) when compared with non-anxious, 'healthy' caregivers. As previously noted, this is not observed consistently across all behavioural modalities: over-responsiveness in some modalities associates with under-responsiveness in others (Beebe et al., 2008). There is also evidence of increased intrusive behaviour, that is, overcontrolling behaviour that restricts child autonomy (Feldman, Greenbaum, Mayes, & Erlich, 1997; Hakanen et al., 2019; Ierardi, Ferro, Trovato, Tambelli, & Riva Crugnola, 2019; Kaitz & Maytal, 2005; Wijnroks, 1999), which has been related to decreased emotion regulation in early childhood (Diemer, Treviño, & Gerstein, 2021). These atypical active coregulatory dynamics impact on the long-term development of sociocommunicative behaviours (Perlman et al., 2022).

# 4d Active dysregulatory processes

Active dysregulation, of the sort shown in Figure 4C, is most widely discussed in the context of conditions such as ADHD (Christiansen, Oades, Psychogiou, Hauffa, & Sonuga-Barke, 2010; Lunkenheimer et al., 2011; Nigg, Sibley, Thapar, & Karalunas, 2020). Global ratings of hostile, critical, intrusive/reactive and less sensitive caregiver behavioural styles associate with child ADHD symptoms, including hyperactivity, impulsivity and externalising behavioural symptoms, in both clinical and community-based samples (Claussen et al., 2022). It is difficult, however, to disentangle causation. For example, structural modelling approaches have demonstrated predictive associations between caregiver expressed emotions and oppositional behaviours in their children that are mediated by child cortisol levels (Christiansen et al., 2010), as well as longitudinal associations between more intrusive caregiving in the pre-school years and oppositional behaviours age 7 (Keown, 2012). In contrast, behavioural-genetic work suggests a causative role

4697610, 2024, 4, Downloaded from https://acamh.onlinelibrary.wiley.com/doi/10.1111/jcpp.13960 by Test, Wiley Online Library on [10/04/2024]. See the Terms and Conditions (https://onlinelibrary.wiley.com/terms-and-conditions) on Wiley Online Library for rules of use; OA articles are governed by the applicable Creative Commons License © 2024 The Authors. Journal of Child Psychology and Psychiatry published by John Wiley & Sons Ltd on behalf of Association for Child and Adolescent Mental Health.

of child ADHD symptoms measured in middle childhood in evoking hostile and critical caregiver behaviours in their adoptive caregivers (Harold et al., 2013).

This work has so far, however, examined caregiver and child behaviour using static, time-invariant methods that assess trait-level characteristics. This makes it hard to distinguish passive dysregulation (as described in 4a) from active dysregulation (see Figure 4C). To better describe the role of interdyadic process in the development of ADHD symptomatology, we need to examine transient bidirectional, metastatic, amplificatory influences (i.e. positive feedback from the caregiver that amplifies episodes of negative emotionality in the child; see Part 2, Figure 3 (Granic & Patterson, 2006; Lunkenheimer et al., 2017; Wass, 2023)).

In typically developing populations, for example, naturalistic, day-long home recordings of caregivers and children have shown that negative emotional displays by children elicit dynamic and reactive change in caregiver behaviours and physiology. For example, compared to speech-like vocalisations, infant cries elicit faster and overlapping vocal responses from caregivers (Yoo et al., 2018), and, measuring cofluctuations in arousal, another study showed that the association between caregiver and infant arousal is stronger in the time following negative, compared to positive affect vocalisations (Wass et al., 2019). One important but untested hypothesis is that transient increases in the association between caregiver and child arousal may be observed in child-caregiver interactions in the ADHD, during active dysregulatory processes characterised (for example) by oppositional behaviour (Granic & Patterson, 2006).

Other research has examined how elevated caregiver anxiety can also give rise to mutually reinforcing active dysregulatory (metastatic) cycles, through which caregiver arousal and child arousal mutually reinforce one another over time (see Figure 4C). For example, one study looked at caregiver vocal behaviour in caregivers with elevated anxiety. In the high anxiety group, caregivers' high arousal levels were more likely to associate with high-intensity vocalisations, and caregivers were more likely to vocalise in high-intensity, long-lasting clusters (or 'bursts') compared to the low anxiety group (Smith et al., 2023). High-intensity caregiver vocalisations led, in turn, to sustained increases in arousal among both children and caregivers in the high, but not the low, anxiety groups (Smith et al., 2023).

# Part 5—Conclusion

### 5a Implications for intervention research

It is not within the scope of this review to cover all the intervention work that has targeted child–caregiver

interactions in developmental psychopathology (see, e.g., Aktar, Qu, et al., 2019; Rayce, Rasmussen, Væver, & Pontoppidan, 2020; Smith et al., 2022 for recent reviews). Here, we confine ourselves to pointing out a few areas arising from our theoretical framework that may currently be underexplored.

Currently, almost all interventions that target child-caregiver interactions have focused on increasing caregivers' contingent responsiveness to their child's cues (Evans, Whittingham, Sanders, Colditz, & Boyd, 2014), that is, targeting the active regulatory influences that we described in Part 2. Other studies have suggested that interventions that target one member of the dyad individually can affect childcaregiver coregulatory dynamics (Kaaresen, Rønning, Ulvund, & Dahl, 2006); and that interventions targeting child-caregiver coregulation can affect symptoms in each member of the dyad alone (Smith et al., 2022), with some exceptions (e.g. Spittle, Orton, Anderson, Boyd, & Doyle, 2015; van der Pal et al., 2008). Both findings are expected based on the framework we laid out in Part 2.

Our framework has also pointed to several avenues for intervention that, to our knowledge, have not currently been investigated, namely:

- 1 *Targeting an optimal mid-range of contingency.* We have described extensive evidence from studies examining face-to-face interactions in laboratory-based studies that a mid-range of contingency is considered optimal; however, almost all interventions currently target underattunement or low levels of synchrony. Future research should consider overcontingency, as described above in the context of ADHD and anxiety.
- 2 Identifying triggers for active dysregulatory cascades. Some previous intervention work has targeted active, mutually amplificatory dysregulatory cascades (Granic & Patterson, 2006). But future work with noninvasive home wearables will increase our understanding of how we transition between active regulation and active dysregulation. This includes the possibility of using personalised wearables to help identify specific triggers of childcaregiver dysregulation in individual families.
- 3 *Capture, then hold.* We described how, in the context both of arousal coregulation and attention coregulation, active regulatory influences do not simply take place through negative feedback (in which increases in one partner's arousal, e.g., are met by compensatory decreases in the other partner's arousal). Rather, the process is one in which caregivers first upregulate their arousal, for example, in order to match the child's state, before subsequently downregulating in order to help the child calm down. This idea could be incorporated more widely into intervention research (see, e.g., Welch, 2016).
- 4 *Targeting compensatory mechanisms*. In section 4 we discussed how atypical behaviours in one

member of the dyad can, over time, lead to compensatory atypical behaviours in the other partner. It remains relatively underexplored, however, how these compensatory behaviours affect long-term psychopathology. Explicitly targeting compensatory caregiver behaviours (e.g. by raising caregiver awareness about how their child's interactional behaviours may be atypical, and what they can do to compensate for it) should be a target for future research (Green et al., 2015).

- 5 Identifying individual differences in attractor states. In Part 2 we described how the fundamental aim of coregulatory processes is to maintain stability about an optimal 'critical state', intermediate between hypo- and hyperactivity. It is likely, although underexplored, that the location of this critical state (the state that elicits neither up- nor downregulation) differs between dyads (Somers, Curci, Winstone, & Luecken, 2021). Understanding these differences may have important therapeutic potential. For example, a dyad accustomed to interactions with high levels of mutual arousal might find it easier to transition to a high arousal positive interaction than to an interaction focused on downregulating arousal. However, our understanding in this area is currently limited.
- 6 *Relationship between tonic state and phasic (contingent) responsiveness.* In Part 2d we described how the relative paucity of long-term home observation studies means that we understand little about how fluctuations with a caregiver's state systematically affect how a caregiver responds, for example, to child distress. Nevertheless, it is likely that there are systematic patterns of association (Figure 5). Biofeedback and metacognitive awareness training can specifically improve the caregiver's responsiveness around these moments where their atypical state is likely to influence atypical phasic responsiveness to their child.

# 5b Goals for future research

Understanding coregulatory dynamics across multiple timescales. Almost all of the research we have reviewed has studied relatively short bursts of caregiver-child interaction, often recorded in the laboratory, across the timescale of seconds and minutes. Studying both more fine-grained and more coarse-grained dynamics will help address a range of theoretical questions that currently are unanswered (Cole et al., 2020; Hollenstein, 2015). First, using techniques such as dual EEG to study interaction dynamics at the millisecond-level scale will help differentiate contingent interactions (in which one partner leads and other follows, or one partner predicts or anticipates the other) from truly synchronous interactions (in which concurrent processes take place). At the moment, the concept of synchrony is much discussed (DePasquale, 2020; Feldman, 2007; Thompson et al., 2020); but to achieve a full mechanistic understanding of whether synchrony emerges from contingency, or whether it emerges independent of it, a finegrained temporal resolution is needed.

Second, larger scale recordings over days, weeks, months and years, collected using home wearable devices, will allow us to address a range of unanswered questions. For example, we currently only have rudimentary understanding of passive dysregulatory influences, through which the simple state of one partner in one state induces the other partner to enter into the same state. Long-term recordings would help us to understand, and track, these potentially important long-term influences. We also currently only have limited understanding of how the tonic state of a caregiver (e.g. the state that they are in at the time when the child initially makes a communicative signal) influences how they respond to that communicative signal (Part 2d, Figure 5). Long-term recordwould help us to improve ings our understanding here.

Larger scale recordings would also help to identify some critical questions concerning coregulation that currently are inadequately understood. For example, if the goal of coregulation is to help the child to maintain an optimal 'critical' state intermediate between hypo- and hyperarousal, then where exactly does this critical state lie (Somers, Luecken, et al., 2021)? Does it differ from child to child, and between settings? And does it change over time? One way to answer these questions is to collect large volumes of data and apply phase space analyses to identify attractor dynamics (Dezhina et al., 2023; Lazarus, Song, Jeronimus, & Fisher, 2023), that is, intermediate states that attract neither up- nor downregulation of arousal. This approach will also allow us to identify multistable dynamics (i.e. different states that are stable in different ways) such as periods where metastatic, dysregulatory caregiver-child interaction dynamics dominate.

Do interaction dynamics become more, or less, important over development?. We also understand remarkably little about how coregulation dynamics change and evolve over time (Perapoch Amadó et al., in press; Gonçalves et al., 2020). It is likely that, for example, mutually dysregulatory caregiver-child cascades become more common as child oppositionality develops between infancy and toddlerhood (Fields-Olivieri & Cole, 2022; Lunkenheimer et al., 2017). But individual differences in the trajectory of child-caregiver coregulation remain inadequately understood.

JCPP Ann Rev 499

Understanding coregulation of positive valence systems. In Part 3 we discussed how children express negative affect to elicit coregulation, to help manage hyperarousal. The sharing of positive affect within child-caregiver interactions is also known to be atypical (in caregivers with depression, for example), but it remains poorly understood how positive valence systems, such as reward responsiveness, anticipation and valuation, are affected by, and develop through, caregiver-child coregulation (Kidby et al., 2023; Lunkenheimer et al., 2020).

### 5c Summary

Coregulation of arousal, affect and attention is multimodal, asymmetric and child led. Coregulatory influences on CNS arousal and emotional control operate in two pathways. First, via passive processes: adults' arousal patterns are generally stabler than those of children, and adult states directly influence child states because arousal states are contagious. Similar processes of passive coregulation also affect attention development: adult attention patterns are longer, and drive sustained child attention, for example through object-related talk.

The second type of pathway through which coregulatory pathways operate are active, interactive contingencies: the child initiates and the caregiver responds contingently. These processes are interactive, but (during early development) primarily asymmetric: caregivers adapt to the child more than vice versa.

Most current theories emphasise that social influences operate via a one-way flow of information from the adult 'teacher' to the child 'learner' (Csibra & Gergely, 2009), which emphasise how the child responds contingently to the adult (e.g. through imitation (Brooks & Meltzoff, 2014)). But in fact, the picture emerging from the microdynamic analyses and dual-brain studies suggests that attention coregulation is in fact quite similar to arousal coregulation. Children rarely use ostensive signalling during early interactions (Beebe et al., 2016; Phillips et al., 2021; Yu & Smith, 2013) and can be remarkably insensitive to caregivers' ostensive signalling (Marriott Haresign et al., 2023). But during face-to-face, tabletop interactions, both shared entrainment and interactive contingencies develop (Moreno-Núñez, Rodríguez, & Del Olmo, 2017; Wass et al., 2022). Just as for arousal coregulation, interactive contingencies in attention tend to be asymmetric, with the child initiating, and the adult responding contingently. Children are highly sensitive to when their behavioural initiations elicit a caregiver response (Phillips et al., 2021).

We have also discussed convergent evidence suggesting that active regulatory influences do not simply take place through negative feedback (in which increases in one partner's arousal, e.g., are met by compensatory decreases in the other partner's arousal). Rather, the process is one in which caregivers first upregulate their arousal in order to match the child's state, before subsequently down-regulating in order to soothe the child—a process of positive feedback followed by negative feedback. Similar principles apply for attention coregulation as for arousal coregulation, which may be adaptive in some circumstances but less adaptive in others.

We also discussed extensive evidence which suggests that atypical short-term interactive behaviours in one member of the dyad can, over time, contribute to the development of compensatory atypicalities in the other member of the dyad. These long-term influences are not asymmetric: we discussed evidence that atypical caregiver behaviours can lead to compensatory changes in the child, and that atypical child behaviours can lead to compensatory changes in the caregiver.

Atypical coregulation. We also outlined a range of ways in which these coregulatory processes can become atypical. We found little research that directly examined atypical passive entrainment, for example, by examining how atypical long-term arousal patterns in the adult directly influence the child. This requires the collection of large corpora of home interaction data, which are still rare. There is, though, a large body of research that has examined atypical interactive contingencies, normally during short bursts of laboratory-based interaction.

Active under-responsivity. Some caregiver-child dyads can show under-responsivity, that is, insufficient contingency. These atypicalities are limited to particular modalities of caregiver-child interaction: typical caregiver-child interactions show in fact only selective contingent responsiveness to certain modes of interaction (Murray et al., 2016), and these modalities likely differ between cultures, in a way that remains inadequately understood (Feldman, 2006). Nevertheless, we reviewed several studies which suggested, for example, that depressed caregivers respond less contingently to their children during both arousal coregulation, and attention coregulation; and that children with ASD are less responsive to their parents. We discussed how these atypical short-term dynamics affect longterm development across the dyad.

Although theoretical models predict that underresponsivity within a caregiver-child dyad ought to affect the long-term development of child-caregiver attachment (Ainsworth, 1979), and although we have reviewed considerable evidence that examines how short-term interactive dynamics differ across different attachment styles, there is currently little to no empirical evidence that specifically examines how early passive and active arousal coregulation gives rise to atypical communicative behaviours observed in attachment studies (Stern, Jaffe, Beebe, & Bennett, 1975). And, while several authors have speculated that contingent caregiver responding may play a long-term role in facilitating the development of self-awareness and self-agency (Smith & Breazeal, 2007), and may contribute to the development of predictive neural coding mechanisms in the brain (Hunnius, 2022; Köster, Langeloh, & Hoehl, 2019) there is also little to no current evidence that tests these long-term effects.

Active over-responsiveness. We also presented evidence that insufficient contingency/synchrony is, on its own, insufficient to explain atypical coregulation. The literature review has pointed to an optimal mid-range of interpersonal entrainment (i.e. neither over- nor under-responsive) that is transient, that is, comes and goes when needed (Granat et al., 2017; Ham & Tronick, 2009; Jaffe et al., 2001). In conditions such as anxiety, research has pointed to *increases* in interpersonal entrainment. This suggests that the conventional model, that we should maximise child-caregiver contingency and, through that, child-caregiver synchrony, may be overly simplistic.

Another underexplored potential avenue for intervention research is in supporting anxious caregivers to develop skills akin to stress buffering (Palumbo et al., 2017). This might consist, for example, of assisting caregivers with downregulating mutually high levels of anxious arousal in the caregiver-child dyad, through a process of first understanding and recognising bodily signs of rising stress (in both adult and infant), and subsequently practising stress reduction techniques. To our knowledge, there is currently little to no intervention research looking at this from a dyadic perspective.

Active dysregulation. In Part 2 we discussed how the goal of coregulation is to help the child to maintain a 'critical state', intermediate between underactivity and overactivity (see Glossary for definition; Atzil et al., 2018). But we have also discussed evidence that, in some situations, the opposite pattern can develop, giving rise to active dysregulation (metastatic processes) (Wass, 2023). As we describe in the context of ADHD, for example, increases in child arousal might be followed by an increase in child oppositional behaviour, followed by an increase in caregiver CNS arousal, followed by an increase in caregiver expressed emotions, followed by a further increase in child arousal, and so on (Granic & Patterson, 2006; Hollenstein et al., 2017; Lunkenheimer et al., 2017; Smith et al., 2023;

Wass, 2023; see Figure 3C). Because they are hard to elicit and study in the laboratory, these types of child–caregiver interactions are under-researched, both in the context of observational and intervention studies.

Future theoretical work is needed to help differentiate between active, or voluntary, contingent responding and passive, or involuntary responding, in order to help differentiate the causes of allostasis and metastasis. And future practical work will help to explore possible therapeutic implications of this research. For example, home wearables might in future be used in interventions to help individual dyads to identify their individual triggers for dysregulatory cascades, to help prevent them when they occur.

# Conclusion

'Do not call it fixity/Where past and future are gathered' (Eliot, 1922). Dyadic interactions are fluid —constantly changing, constantly adapting. Finegrained analyses based on short laboratory-based interactions have uncovered much that is important about how child-caregiver interactions develop atypically, with consequences for intervention research. In future, more fine-grained and more coarsegrained observational studies will teach us more about the short- and long-term mechanisms that underpin this dance that we dance; that, through movement, allows for stillness.

### Acknowledgements

This research was funded by grants RPG-2018-281 from the Leverhulme Trust, ONACSA 853251 from the European Research Council and G0C9521N from the Research Foundation – Flanders. The authors thank Ira Marriott Haresign for help with preparing figures, and other members of the UEL BabyDev Lab for countless useful discussions, and the reviewers and editors for their generous and detailed comments which have been enormously influential on the outcome of this work. The authors have declared that they have no competing or potential conflicts of interest.

# Data availability statement

No new data are contained in this manuscript.

# Correspondence

Sam Wass, University of East London, London E15 4LZ, UK; Email: s.v.wass@uel.ac.uk

# 4697610, 2024, 4, Downloaded from https://acamh.onlinelibrary.wiley.com/doi/10.1111/jcpp.13960 by Test, Wiley Online Library on [10/04/2024]. See the Terms and Conditions (https://onlinelibrary.wiley.com/terms-and-conditions) on Wiley Online Library for rules of use; OA articles are governed by the applicable Creative Commons License

# **Key points**

- Early coregulatory processes are thought to play a role in the development of attachment and can develop atypically in a range of ways, across conditions including premature birth, Autism, Attention Deficit Hyperactivity Disorder, anxiety and depression.
- The most well-known of these is insufficient contingent responsiveness, leading to reduced synchrony, which has been shown across a range of modalities in different disorders, and which is the target of most current interventions.
- We also present evidence that excessive contingent responsiveness/synchrony can develop in some circumstances.
- And we show that positive feedback interactions can develop, which are contingent but mutually amplificatory child-caregiver interactions that drive the child further from their critical state.
- We discuss implications of these findings for future intervention research, and directions for future work.

### References

- Abney, D.H., Dale, R., Louwerse, M.M., & Kello, C.T. (2018). The bursts and lulls of multimodal interaction: Temporal distributions of behavior reveal differences between verbal and non-verbal communication. *Cognitive Science*, 42, 1297–1316.
- Ahmadzadeh, Y.I., Eley, T.C., Leve, L.D., Shaw, D.S., Natsuaki, M.N., Reiss, D., ... & McAdams, T.A. (2019). Anxiety in the family: A genetically informed analysis of transactional associations between mother, father and child anxiety symptoms. *Journal of Child Psychology and Psychiatry*, 60, 1269–1277.
- Ainsworth, M.S. (1979). Infant-mother attachment. American Psychologist, 34, 932–937.
- Aktar, E., Qu, J., Lawrence, P.J., Tollenaar, M.S., Elzinga, B.M., & Bögels, S.M. (2019). Fetal and infant outcomes in the offspring of parents with perinatal mental disorders: Earliest influences. *Frontiers in Psychiatry*, 10, 391.
- Aktar, E., Van Bockstaele, B., Pérez-Edgar, K., Wiers, R.W., & Bögels, S.M. (2019). Intergenerational transmission of attentional bias and anxiety. *Developmental Science*, 22, e12772.
- Ambady, N., & Rosenthal, R. (1992). Thin slices of expressive behavior as predictors of interpersonal consequences: A meta-analysis. *Psychological Bulletin*, 111, 256–274.
- Anderson, E.M., Seemiller, E.S., & Smith, L.B. (2022). Scene saliencies in egocentric vision and their creation by parents and infants. *Cognition*, 229, 105256.
- Aston-Jones, G., & Cohen, J.D. (2005). An integrative theory of locus coeruleus-norepinephrine function: Adaptive gain and optimal performance. *Annual Review of Neuroscience*, 28, 403–450.
- Atzil, S., Gao, W., Fradkin, I., & Barrett, L.F. (2018). Growing a social brain. *Nature Human Behaviour*, *1*, 624–636.
- Bakermans-Kranenburg, M.J., & van Ijzendoorn, M.H. (2011). Differential susceptibility to rearing environment depending on dopamine-related genes: New evidence and a metaanalysis. *Development and Psychopathology*, 23, 39–52.
- Bales, K.L., Hang, S., Paulus, J., Jahanfard, E., Manca, C., Jost, G., ... & Rogers, S. (2023). Individual differences in social homeostasis. *Frontiers in Behavioral Neuroscience*, 17, 48.
- Barratt, M.S., Roach, M.A., & Leavitt, L.A. (1992). Early channels of mother-infant communication: Preterm and term infants. *Journal of Child Psychology and Psychiatry*, 33, 1193–1204.

- Beebe, B., Crown, C.L., Jasnow, M., Sossin, K.M., Kaitz, M., Margolis, A., & Lee, S.H. (2023). The vocal dialogue in 9/11 pregnant widows and their infants: Specificities of coregulation. *Infant Behavior and Development*, 70, 101803.
- Beebe, B., Jaffe, J., Buck, K., Chen, H., Cohen, P., Feldstein, S., & Andrews, H. (2008). Six-week postpartum maternal depressive symptoms and 4-month mother-infant self-and interactive contingency. *Infant Mental Health Journal*, 29, 442–471.
- Beebe, B., Jaffe, J., Markese, S., Buck, K., Chen, H., Cohen, P.,
  ... & Feldstein, S. (2010). The origins of 12-month attachment: A microanalysis of 4-month mother-infant interaction. Attachment and Human Development, 12(1-2), 3-141.
- Beebe, B., Messinger, D., Bahrick, L.E., Margolis, A., Buck, K.A., & Chen, H. (2016). A systems view of mother–infant face-to-face communication. *Developmental Psychology*, 52, 556–571.
- Beebe, B., Steele, M., Jaffe, J., Buck, K.A., Chen, H., Cohen, P., ... & Margolis, A. (2011). Maternal anxiety symptoms and mother-infant self-and interactive contingency. *Infant Mental Health Journal*, 32, 174–206.
- Begus, K., & Southgate, V. (2018). Curious learners: How infants' motivation to learn shapes and is shaped by infants' interactions with the social world. Active learning from infancy to childhood: Social motivation, cognition, and linguistic mechanisms (pp. 13–37). Cham: Springer. Available from: https://link.springer.com/chapter/10.1007/978-3-319-77182-3\_2
- Bergson, H. (2007). *L'évolution créatrice (1907)* (Vol. 8, p. 38). Paris: PUF.
- Bernard, K., Nissim, G., Vaccaro, S., Harris, J.L., & Lindhiem, O. (2018). Association between maternal depression and maternal sensitivity from birth to 12 months: A metaanalysis. Attachment & Human Development, 20, 578–599.
- Bigelow, A.E., & Power, M. (2016). Effect of maternal responsiveness on young infants' social bidding-like behavior during the still face task. *Infant and Child Development*, 25, 256–276.
- Bigelow, A.E., & Power, M. (2022). Influences of infants' and mothers' contingent vocal responsiveness on young infants' vocal social bids in the still face task. *Infant Behavior and Development*, 69, 101776.
- Birmaher, B., Hafeman, D., Merranko, J., Zwicker, A., Goldstein, B., Goldstein, T., ... & Sakolsky, D. (2022). Role of polygenic risk score in the familial transmission of bipolar disorder in youth. *JAMA Psychiatry*, 79, 160–168.

- Boivin, D.B. (2000). Influence of sleep-wake and circadian rhythm disturbances in psychiatric disorders. *Journal of Psychiatry and Neuroscience*, 25, 446–458.
- Bornstein, M.H., & Manian, N. (2013). Maternal responsiveness and sensitivity re-considered: Some is more. *Development and Psychopathology*, 25, 957–971.
- Bowlby, E.J.M. (2008). Attachment: Volume one of the attachment and loss trilogy. New York: Random House.
- Brazelton, T.B. (1983). Precursors for the development of emotions in early infancy. In *Emotions in early development* (pp. 35–55). Amsterdam: Elsevier.
- Brazelton, T.B., Koslowski, B., & Main, M. (1974). The origins of reciprocity: The early mother-infant interaction.
- Brooks, R., & Meltzoff, A.N. (2014). Gaze following: A mechanism for building social connections between infants and adults. In *Mechanisms of social connection: From brain to* group (pp. 167–183). Washington: American Psychological Association.
- Buss, K.A., & Goldsmith, H.H. (1998). Fear and anger regulation in infancy: Effects on the temporal dynamics of affective expression. *Child Development*, 69, 359–374.
- Campbell, S.B., Cohn, J.F., & Meyers, T. (1995). Depression in first-time mothers: Mother-infant interaction and depression chronicity. *Developmental Psychology*, 31, 349–357.
- Cannon, W.B. (1929). Organization for physiological homeostasis. *Physiological Reviews*, 9, 399–431.
- Carver, C.S., & Scheier, M.F. (2008). Feedback processes in the simultaneous regulation of action and affect. In *Handbook of motivation science* (pp. 308–324). New York: Guilford Press.
- Cheesman, R., Eilertsen, E.M., Ahmadzadeh, Y.I., Gjerde, L.C., Hannigan, L.J., Havdahl, A., ... & Magnus, P. (2020). How important are parents in the development of child anxiety and depression? A genomic analysis of parent-offspring trios in the Norwegian Mother Father and Child Cohort Study (MoBa). *BMC Medicine*, *18*, 1–11.
- Christiansen, H., Oades, R.D., Psychogiou, L., Hauffa, B.P., & Sonuga-Barke, E.J. (2010). Does the cortisol response to stress mediate the link between expressed emotion and oppositional behavior in Attention-Deficit/Hyperactivity-Disorder (ADHD)? *Behavioral and Brain Functions*, *6*, 45.
- Claussen, A.H., Holbrook, J.R., Hutchins, H.J., Robinson, L.R., Bloomfield, J., Meng, L., ... Kaminski, J.W. (2022). All in the family? A systematic review and meta-analysis of parenting and family environment as risk factors for attention-deficit/hyperactivity disorder (ADHD) in children. *Prevention Science*, 1–23.
- Cohn, J.F., & Tronick, E.Z. (1988). Mother-infant face-to-face interaction: Influence is bidirectional and unrelated to periodic cycles in either partner's behavior. *Developmental Psychology*, 24, 386–392.
- Cole, P.M., Lougheed, J.P., Chow, S.-M., & Ram, N. (2020). Development of emotion regulation dynamics across early childhood: A multiple time-scale approach. *Affective Science*, 1, 1–14.
- Colombo, J. (2001). The development of visual attention in infancy. Annual Review of Psychology, 52, 337–367.
- Csibra, G., & Gergely, G. (2009). Natural pedagogy. Trends in Cognitive Sciences, 13, 148–153.
- Custode, S.A., & Tamis-LeMonda, C. (2020). Cracking the code: Social and contextual cues to language input in the home environment. *Infancy*, *25*, 809–826.
- Dale, R., Warlaumont, A.S., & Johnson, K.L. (2023). The fundamental importance of method to theory. *Nature Reviews Psychology*, 2, 55–66.
- Davis, E.P., McCormack, K., Arora, H., Sharpe, D., Short, A.K., Bachevalier, J., ... & Sanchez, M. (2022). Early life exposure to unpredictable parental sensory signals shapes cognitive development across three species. *Frontiers in Behavioral Neuroscience*, 16, 960262.
- Davis, E.P., Stout, S.A., Molet, J., Vegetabile, B., Glynn, L.M., Sandman, C.A., ... & Baram, T.Z. (2017). Exposure to

unpredictable maternal sensory signals influences cognitive development across species. *Proceedings of the National Academy of Sciences of the United States of America*, 114, 10390–10395.

- Davis, K.F., Parker, K.P., & Montgomery, G.L. (2004). Sleep in infants and young children: Part one: Normal sleep. *Journal of Pediatric Health Care*, *18*, 65–71.
- DePasquale, C.E. (2020). A systematic review of caregiverchild physiological synchrony across systems: Associations with behavior and child functioning. *Development and Psychopathology*, *32*, 1754–1777.
- Dezhina, Z., Turkheimer, F., Moran, R., Smallwood, J., Xu, T., Leech, R., & Fagerholm, E.D. (2023). Formalizing brain states: A first principles approach.
- Diemer, M.C., Treviño, M.S., & Gerstein, E.D. (2021). Contextualizing the role of intrusive parenting in toddler behavior problems and emotion regulation: Is more always worse? *Developmental Psychology*, 57, 1242–1253.
- Doherty-Sneddon, G., Riby, D.M., & Whittle, L. (2012). Gaze aversion as a cognitive load management strategy in autism spectrum disorder and Williams syndrome. *Journal of Child Psychology and Psychiatry*, *53*, 420–430.
- Duffy, E. (1957). The psychological significance of the concept of "arousal" or "activation". *Psychological Review*, 64, 265–275.
- Edmunds, S.R., Kover, S.T., & Stone, W.L. (2019). The relation between parent verbal responsiveness and child communication in young children with or at risk for autism spectrum disorder: A systematic review and meta-analysis. *Autism Research*, *12*, 715–731.
- Eliot, T.S. (1922). Collected poems 1909–1962. London: Faber & Faber.
- Esposito, G., Yoshida, S., Ohnishi, R., Tsuneoka, Y., del Carmen Rostagno, M., Yokota, S., ... & Shimizu, M. (2013). Infant calming responses during maternal carrying in humans and mice. *Current Biology*, *23*, 739–745.
- Evans, J.S.B.T., & Stanovich, K.E. (2013). Dual-process theories of higher cognition: Advancing the debate. *Perspectives on Psychological Science*, 8, 223–241.
- Evans, T., Whittingham, K., Sanders, M., Colditz, P., & Boyd, R.N. (2014). Are parenting interventions effective in improving the relationship between mothers and their preterm infants? *Infant Behavior and Development*, 37, 131–154.
- Feldman, R. (1998). Coding interactive behavior manual. Unpublished manual.
- Feldman, R. (2006). From biological rhythms to social rhythms: Physiological precursors of mother–infant synchrony. *Developmental Psychology*, *1*, 175–188.
- Feldman, R. (2007). Parent-infant synchrony and the construction of shared timing; physiological precursors, developmental outcomes, and risk conditions. *Journal of Child Psychology and Psychiatry*, 48, 329–354.
- Feldman, R. (2009). The development of regulatory functions from birth to 5 years: Insights from premature infants. *Child Development*, *80*, 544–561.
- Feldman, R., Dollberg, D., & Nadam, R. (2011). The expression and regulation of anger in toddlers: Relations to maternal behavior and mental representations. *Infant Behavior and Development*, 34, 310–320.
- Feldman, R., Greenbaum, C.W., Mayes, L.C., & Erlich, S.H. (1997). Change in mother-infant interactive behavior: Relations to change in the mother, the infant, and the social context. *Infant Behavior and Development*, 20, 151–163.
- Feldman, R., Greenbaum, C.W., & Yirmiya, N. (1999). Motherinfant affect synchrony as an antecedent of the emergence of self-control. *Developmental Psychology*, *35*, 223–231.
- Feldman, R., Masalha, S., & Alony, D. (2006). Microregulatory patterns of family interactions: Cultural pathways to toddlers' self-regulation. *Journal of Family Psychology*, 20, 614–623.
- Field, T., Healy, B., & LeBlanc, W.G. (1989). Sharing and synchrony of behavior states and heart rate in nondepressed

versus depressed mother-infant interactions. Infant Behavior and Development, 12, 357–376.

- Field, T.M. (1981). Infant gaze aversion and heart rate during face-to-face interactions. *Infant Behavior and Development*, *4*, 307–315.
- Fields-Olivieri, M.A., & Cole, P.M. (2022). Toddler negative emotion expression and parent-toddler verbal conversation: Evidence from daylong recordings. *Infant Behavior and Development*, 67, 101711.
- Fogel, A. (1993). *Developing through relationships*. Chicago: University of Chicago Press.
- Fogel, A. (2017). Two principles of communication: Coregulation and framing. In *New perspectives in early communicative development* (pp. 9–22). Oxford: Routledge.
- Fogel, A., & Thelen, E. (1987). Development of early expressive and communicative action: Reinterpreting the evidence from a dynamic systems perspective. *Developmental Psychology*, 23, 747–761.
- Forcada-Guex, M., Pierrehumbert, B., Borghini, A., Moessinger, A., & Muller-Nix, C. (2006). Early dyadic patterns of mother–infant interactions and outcomes of prematurity at 18 months. *Pediatrics*, 118, e107–e114.
- Fotopoulou, A., & Tsakiris, M. (2017). Mentalizing homeostasis: The social origins of interoceptive inference. *Neuropsychoanalysis*, 19, 3–28.
- Franchak, J.M., Kretch, K.S., & Adolph, K.E. (2018). See and be seen: Infant-caregiver social looking during locomotor free play. *Developmental Science*, 21, e12626.
- Geeraerts, S.B., Backer, P.M., & Stifter, C.A. (2020). It takes two: Infants' moderate negative reactivity and maternal sensitivity predict self-regulation in the preschool years. *Developmental Psychology*, 56, 869–879.
- Gellatly, I.R., & Meyer, J.P. (1992). The effects of goal difficulty on physiological arousal, cognition, and task performance. *Journal of Applied Psychology*, 77, 694–704.
- Geva, R., & Feldman, R. (2008). A neurobiological model for the effects of early brainstem functioning on the development of behavior and emotion regulation in infants: Implications for prenatal and perinatal risk. *Journal of Child Psychology and Psychiatry*, 49, 1031–1041.
- Gilkerson, J., Richards, J.A., Warren, S.F., Montgomery, J.K., Greenwood, C.R., Kimbrough Oller, D., ... & Paul, T.D. (2017). Mapping the early language environment using allday recordings and automated analysis. *American Journal of Speech-Language Pathology*, 26, 248–265.
- Gjerde, L.C., Eilertsen, E.M., Hannigan, L.J., Eley, T., Røysamb, E., Reichborn-Kjennerud, T., ... & Ystrom, E. (2021). Associations between maternal depressive symptoms and risk for offspring early-life psychopathology: The role of genetic and non-genetic mechanisms. *Psychological Medicine*, 51, 441–449.
- Glynn, L.M., & Baram, T.Z. (2019). The influence of unpredictable, fragmented parental signals on the developing brain. Frontiers in Neuroendocrinology, 53, 100736.
- Goldstein, M.H., & Schwade, J.A. (2008). Social feedback to infants' babbling facilitates rapid phonological learning. *Psychological Science*, 19, 515–523.
- Gonçalves, J.L., Fuertes, M., Alves, M.J., Antunes, S., Almeida, A.R., Casimiro, R., & Santos, M. (2020). Maternal pre and perinatal experiences with their full-term, preterm and very preterm newborns. *BMC Pregnancy and Childbirth*, 20, 1–16.
- Goupil, L., & Kouider, S. (2019). Developing a reflective mind: From core metacognition to explicit self-reflection. *Current Directions in Psychological Science*, 28, 403–408.
- Goupil, L., Whitehorn, M., Bruce-Gardyne, E., Csolsim, F.A., Kaur, N., Greenwood, E., ... Wass, S.V. (2023). Endogenous oscillatory rhythms and interactive contingencies jointly influence infant attention during early infant-caregiver interaction. *eLife*. Available from:https://doi.org/10.7554/ eLife.88775.1.sa2

- Granat, A., Gadassi, R., Gilboa-Schechtman, E., & Feldman, R. (2017). Maternal depression and anxiety, social synchrony, and infant regulation of negative and positive emotions. *Emotion*, *17*, 11–27.
- Granic, I., & Patterson, G.R. (2006). Toward a comprehensive model of antisocial development: A dynamic systems approach. *Psychological Review*, 113, 101–131.
- Green, J., Charman, T., Pickles, A., Wan, M.W., Elsabbagh, M., Slonims, V., ... Johnson, M.H. (2015). Parent-mediated intervention versus no intervention for infants at high risk of autism: A parallel, single-blind, randomised trial. *The Lancet Psychiatry*, 2(2), 133–140.
- Grumi, S., Pettenati, G., Manfredini, V., & Provenzi, L. (2022). Flexibility and organization in parent-child interaction through the lens of the dynamic system approach: A systematic review of State Space Grid studies. *Infant Behavior and Development*, 67, 101722.
- Grzadzinski, R., Amso, D., Landa, R., Watson, L., Guralnick, M., Zwaigenbaum, L., ... & Bath, K. (2021). Presymptomatic intervention for autism spectrum disorder (ASD): Defining a research agenda. *Journal of Neurodevelopmental Disorders*, 13, 1–23.
- Haebig, E., McDuffie, A., & Ellis Weismer, S. (2013). Brief report: Parent verbal responsiveness and language development in toddlers on the autism spectrum. *Journal of Autism and Developmental Disorders*, 43, 2218–2227.
- Hakanen, H., Flykt, M., Sinervä, E., Nolvi, S., Kataja, E.-L., Pelto, J., ... & Korja, R. (2019). How maternal pre-and postnatal symptoms of depression and anxiety affect early mother-infant interaction? *Journal of Affective Disorders*, 257, 83–90.
- Ham, J., & Tronick, E. (2009). Relational psychophysiology: Lessons from mother–infant physiology research on dyadically expanded states of consciousness. *Psychotherapy Research*, 19, 619–632.
- Haresign, I.M., Phillips, E., Whitehorn, M., Goupil, L., & Wass, S.V. (2021). Using dual EEG to analyse event-locked changes in child-adult neural connectivity. *BioRxiv*.
- Harold, G.T., Leve, L.D., Barrett, D., Elam, K., Neiderhiser, J.M., Natsuaki, M.N., ... & Thapar, A. (2013). Biological and rearing mother influences on child ADHD symptoms: Revisiting the developmental interface between nature and nurture. *Journal of Child Psychology and Psychiatry*, 54, 1038–1046.
- Hodel, A.S. (2018). Rapid infant prefrontal cortex development and sensitivity to early environmental experience. *Developmental Review*, 48, 113–144.
- Hoehl, S., Fairhurst, M., & Schirmer, A. (2020). Interactional synchrony: Signals, mechanisms and benefits. Social Cognitive and Affective Neuroscience, 16, 5–18.
- Hofer, M.A. (2013). Hidden regulators: Implications for a new understanding of attachment, separation, and loss. In *Attachment theory* (pp. 203–230). Oxford: Routledge.
- Hollenstein, T. (2015). This time, it's real: Affective flexibility, time scales, feedback loops, and the regulation of emotion. *Emotion Review*, 7, 308–315.
- Hollenstein, T., Tighe, A.B., & Lougheed, J.P. (2017). Emotional development in the context of mother-child relationships. *Current Opinion in Psychology*, *17*, 140–144.
- Hunnius, S. (2022). Early cognitive development: Five lessons from infant learning. In Oxford research encyclopedia of psychology. Oxford: Oxford University Press.
- Ierardi, E., Ferro, V., Trovato, A., Tambelli, R., & Riva Crugnola, C. (2019). Maternal and paternal depression and anxiety: Their relationship with mother-infant interactions at 3 months. Archives of Women's Mental Health, 22, 527–533.
- Jaffe, J., Beebe, B., Feldstein, S., Crown, C.L., Jasnow, M.D., Rochat, P., & Stern, D.N. (2001). Rhythms of dialogue in infancy: Coordinated timing in development. *Monographs of* the Society for Research in Child Development, 66, 1–149.

- Jones, E.J.H., Gliga, T., Bedford, R., Charman, T., & Johnson, M.H. (2014). Developmental pathways to autism: A review of prospective studies of infants at risk. *Neuroscience & Biobehavioral Reviews*, 39, 1–33.
- Kaaresen, P.I., Rønning, J.A., Ulvund, S.E., & Dahl, L.B. (2006). A randomized, controlled trial of the effectiveness of an early-intervention program in reducing parenting stress after preterm birth. *Pediatrics*, 118, e9–e19.
- Kaitz, M., & Maytal, H. (2005). Interactions between anxious mothers and their infants: An integration of theory and research findings. *Infant Mental Health Journal*, 26, 570–597.
- Keating, D.P. (2004). Cognitive and brain development. In R.M. Lerner & L. Steinberg (Eds.), *Handbook of adolescent psychology* (2nd edn, pp. 45–84). Chichester: John Wiley & Sons.
- Keown, L.J. (2012). Predictors of boys' ADHD symptoms from early to middle childhood: The role of father-child and mother-child interactions. *Journal of Abnormal Child Psychology*, 40, 569–581.
- Khoury, J.E., Dimitrov, L., Enlow, M.B., Haltigan, J.D., Bronfman, E., & Lyons-Ruth, K. (2022). Patterns of maternal childhood maltreatment and disrupted interaction between mothers and their 4-month-old infants. *Child Maltreatment*, 27, 366–377.
- Kidby, S., Neale, D., Wass, S., & Leong, V. (2023). Parentinfant affect synchrony during social and solo play. *Philosophical Transactions of the Royal Society B*, 378, 20210482.
- Kingsbury, L., Huang, S., Wang, J., Gu, K., Golshani, P., Wu, Y.E., & Hong, W. (2019). Correlated neural activity and encoding of behavior across brains of socially interacting animals. *Cell*, 178, 429–446.e16.
- Knoblich, G., & Sebanz, N. (2008). Evolving intentions for social interaction: From entrainment to joint action. *Philo*sophical Transactions of the Royal Society B: Biological Sciences, 363, 2021–2031.
- Kopp, C.B. (1982). Antecedents of self-regulation: A developmental perspective. Developmental Psychology, 18, 199–214.
- Köster, M., Langeloh, M., & Hoehl, S. (2019). Visually entrained theta oscillations increase for unexpected events in the infant brain. *Psychological Science*, *30*, 1656–1663.
- Lahnakoski, J.M., Forbes, P.A.G., McCall, C., & Schilbach, L. (2020). Unobtrusive tracking of interpersonal orienting and distance predicts the subjective quality of social interactions. *Royal Society Open Science*, 7, 191815.
- Lavelli, M., & Fogel, A. (2013). Interdyad differences in early mother–infant face-to-face communication: Real-time dynamics and developmental pathways. *Developmental Psychology*, 49, 2257–2271.
- Lavelli, M., Stefana, A., Lee, S.H., & Beebe, B. (2022). Preterm infant contingent communication in the neonatal intensive care unit with mothers versus fathers. *Developmental Psychology*, 58, 270–285.
- Lazarus, G., Song, J., Jeronimus, B.F., & Fisher, A.J. (2023). Delineating discrete generalizable states from Intraindividual time series: Towards a science of moments.
- Le, H., Hoch, J.E., Ossmy, O., Adolph, K.E., Fern, X., & Fern, A. (2021). Modeling infant free play using hidden Markov models. In 2021 IEEE International Conference on Development and Learning (ICDL) (pp. 1–6). Piscataway: Institute of Electrical and Electronics Engineers Inc.
- Leclère, C., Viaux, S., Avril, M., Achard, C., Chetouani, M., Missonnier, S., & Cohen, D. (2014). Why synchrony matters during mother-child interactions: A systematic review. *PLoS One*, 9, e113571.
- Leezenbaum, N.B., Campbell, S.B., Butler, D., & Iverson, J.M. (2014). Maternal verbal responses to communication of infants at low and heightened risk of autism. *Autism*, 18, 694–703.

- J Child Psychol Psychiatr 2024; 65(4): 481-507
- Lemus, A., Vogel, S.C., Greaves, A.N., & Brito, N.H. (2022). Maternal anxiety symptoms associated with increased behavioral synchrony in the early postnatal period. *Infancy*, 27, 821–835.
- Lester, B.M., Hoffman, J., & Brazelton, T.B. (1985). The rhythmic structure of mother-infant interaction in term and preterm infants. *Child Development*, *56*, 15–27.
- Lunkenheimer, E., Hamby, C.M., Lobo, F.M., Cole, P.M., & Olson, S.L. (2020). The role of dynamic, dyadic parent–child processes in parental socialization of emotion. *Developmental Psychology*, 56, 566–577.
- Lunkenheimer, E., Ram, N., Skowron, E.A., & Yin, P. (2017). Harsh parenting, child behavior problems, and the dynamic coupling of parents' and children's positive behaviors. *Journal of Family Psychology*, 31, 689–698.
- Lunkenheimer, E.S., Olson, S.L., Hollenstein, T., Sameroff, A.J., & Winter, C. (2011). Dyadic flexibility and positive affect in parent-child coregulation and the development of child behavior problems. *Development and Psychopathology*, 23, 577–591.
- Lyons-Ruth, K., Yellin, C., Melnick, S., & Atwood, G. (2003). Childhood experiences of trauma and loss have different relations to maternal unresolved and hostile-helpless states of mind on the AAI. *Attachment & Human Development*, *5*, 330–352.
- Marriott Haresign, I., Phillips, E.A.M., Whitehorn, M., Lamagna, F., Eliano, M., Goupil, L., ... & Wass, S.V. (2023). Gaze onsets during naturalistic infant-caregiver interaction associate with 'sender' but not 'receiver' neural responses, and do not lead to changes in inter-brain synchrony. *Scientific Reports*, 13, 3555.
- Masek, L.R., McMillan, B.T.M., Paterson, S.J., Tamis-LeMonda, C.S., Golinkoff, R.M., & Hirsh-Pasek, K. (2021). Where language meets attention: How contingent interactions promote learning. *Developmental Review*, 60, 100961.
- Mason, G.M., Kirkpatrick, F., Schwade, J.A., & Goldstein, M.H. (2019). The role of dyadic coordination in organizing visual attention in 5-month-old infants. *Infancy*, 24, 162–186.
- McEwen, B.S., & Wingfield, J.C. (2003). The concept of allostasis in biology and biomedicine. *Hormones and Behavior*, 43, 2–15.
- McFarland, D.H., Fortin, A.J., & Polka, L. (2020). Physiological measures of mother–infant interactional synchrony. *Developmental Psychobiology*, 62, 50–61.
- McQuillan, M.E., Smith, L.B., Yu, C., & Bates, J.E. (2020). Parents influence the visual learning environment through children's manual actions. *Child Development*, 91, e701– e720.
- Miller, J.L., & Gros-Louis, J. (2013). Socially guided attention influences infants' communicative behavior. *Infant Behavior and Development*, *36*, 627–634.
- Mitsven, S.G., Prince, E.B., Messinger, D.S., Tenenbaum, E.J., Sheinkopf, S.J., Tronick, E.Z., ... & Lester, B.M. (2022). Testing the mid-range model: Attachment in a high risk sample. *Developmental Science*, 25, e13185.
- Moreno-Núñez, A., Rodríguez, C., & Del Olmo, M.J. (2017). Rhythmic ostensive gestures: How adults facilitate infants' entrance into early triadic interactions. *Infant Behavior and Development*, 49, 168–181.
- Munakata, Y., Snyder, H.R., & Chatham, C.H. (2012). Developing cognitive control: Three key transitions. *Current Directions in Psychological Science*, 21, 71–77.
- Murray, L., De Pascalis, L., Bozicevic, L., Hawkins, L., Sclafani, V., & Ferrari, P.F. (2016). The functional architecture of mother-infant communication, and the development of infant social expressiveness in the first two months. *Scientific Reports*, 6, 39019.
- Murray, L., De Rosnay, M., Pearson, J., Bergeron, C., Schofield, E., Royal-Lawson, M., & Cooper, P.J. (2008). Intergenerational transmission of social anxiety: The role of

social referencing processes in infancy. *Child Development*, 79, 1049–1064.

- Murray, L., & Trevarthen, C. (1986). The infant's role in mother–infant communications. *Journal of Child Language*, 13, 15–29.
- Nigg, J.T. (2017). Annual research review: On the relations among self-regulation, self-control, executive functioning, effortful control, cognitive control, impulsivity, risk-taking, and inhibition for developmental psychopathology. *Journal* of Child Psychology and Psychiatry, 58, 361–383.
- Nigg, J.T., Sibley, M.H., Thapar, A., & Karalunas, S.L. (2020). Development of ADHD: Etiology, heterogeneity, and early life course. Annual Review of Developmental Psychology, 2, 559–583.
- Ohmura, N., Okuma, L., Truzzi, A., Shinozuka, K., Saito, A., Yokota, S., ... & Esposito, G. (2022). A method to soothe and promote sleep in crying infants utilizing the transport response. *Current Biology*, *32*, 4521–4529.
- Palumbo, R.V., Marraccini, M.E., Weyandt, L.L., Wilder-Smith, O., McGee, H.A., Liu, S., & Goodwin, M.S. (2017). Interpersonal autonomic physiology: A systematic review of the literature. *Personality and Social Psychology Review*, 21, 99–141.
- Parrinello, R.M., & Ruff, H.A. (1988). The influence of adult intervention on infants' level of attention. *Child Development*, 59, 1125–1135.
- Patterson, G.R. (2002). The early development of coercive family process.
- Perapoch Amadó, M., Esposito, G., Greenwood, E., Ives, J., Labendzki, P., Lancaster, K., ... Wass, S.V. (in press). Do shorter infant distress episodes with age result from improvements in caregiver-infant co-regulation or infant self- regulation? *Child Development*.
- Perlman, S.B., Lunkenheimer, E., Panlilio, C., & Pérez-Edgar, K. (2022). Parent-to-child anxiety transmission through dyadic social dynamics: A dynamic developmental model. *Clinical Child and Family Psychology Review*, 25, 110–129.
- Pfaff, D. (2018). *How brain arousal mechanisms work: Paths toward consciousness* (Vol. 1). Cambridge: Cambridge University Press.
- Pfaff, D., & Banavar, J.R. (2007). A theoretical framework for CNS arousal. *BioEssays*, 29, 803–810.
- Phillips, E., Goupil, L., Haresign, I.M., Bruce-Gardyne, E., Csolsim, F.-A., Whitehorn, M., ... & Wass, S. (2021). Proactive or reactive? Neural oscillatory insight into the leader-follower dynamics of early infant-caregiver interaction.
- Phillips, E.A.M., Goupil, L., Whitehorn, M., Bruce-Gardyne, E., Csolsim, F.A., Kaur, N., ... & Wass, S.V. (2023). Endogenous oscillatory rhythms and interactive contingencies jointly influence infant attention during early infant-caregiver interaction. *BioRxiv*, 2023–2026.
- Prince, E.B., Ciptadi, A., Tao, Y., Rozga, A., Martin, K.B., Rehg, J., & Messinger, D.S. (2021). Continuous measurement of attachment behavior: A multimodal view of the strange situation procedure. *Infant Behavior and Development*, 63, 101565.
- Quiñones-Camacho, L.E., Whalen, D.J., Luby, J.L., & Gilbert, K.E. (2023). A dynamic systems analysis of dyadic flexibility and shared affect in preschoolers with and without major depressive disorder. *Research on Child and Adolescent Psychopathology*, 51, 1–11.
- Ramsay, D.S., & Woods, S.C. (2014). Clarifying the roles of homeostasis and allostasis in physiological regulation. *Psychological Review*, 121, 225–247.
- Rayce, S.B., Rasmussen, I.S., Væver, M.S., & Pontoppidan, M. (2020). Effects of parenting interventions for mothers with depressive symptoms and an infant: Systematic review and meta-analysis. *BJPsych Open*, 6, e9.
- Reid, J.B., Patterson, G.R., & Snyder, J.E. (2002). Antisocial behavior in children and adolescents: A developmental

*analysis and model for intervention.* Washington: American Psychological Association.

- Reissland, N., & Stephenson, T. (1999). Turn-taking in early vocal interaction: A comparison of premature and term infants' vocal interaction with their mothers. *Child: Care, Health and Development, 25,* 447–456.
- Robertson, S.S. (1993). Oscillation and complexity in early infant behavior. *Child Development*, 64, 1022–1035.
- Robinson, E.L., StGeorge, J., & Freeman, E.E. (2021). A systematic review of father-child play interactions and the impacts on child development. *Children*, *8*, 389.
- Salazar Kämpf, M., & Kanske, P. (2023). Mimicry and affective disorders. Frontiers in Psychiatry, 13, 1105503.
- Sander, L.W. (1977). Regulation of exchange in the infant caretaker system: A viewpoint on the ontogeny of "structures". In Communicative structures and psychic structures: A psychoanalytic interpretation of communication (pp. 13– 34). New York: Springer.
- Schneirla, T.C. (1946). Problems in the bio-psychology of social organization. *The Journal of Abnormal and Social Psychology*, *41*, 385–402.
- Shine, J.M., Bissett, P.G., Bell, P.T., Koyejo, O., Balsters, J.H., Gorgolewski, K.J., ... & Poldrack, R.A. (2016). The dynamics of functional brain networks: Integrated network states during cognitive task performance. *Neuron*, 92, 544– 554.
- Shriki, O., Alstott, J., Carver, F., Holroyd, T., Henson, R.N.A., Smith, M.L., ... & Plenz, D. (2013). Neuronal avalanches in the resting MEG of the human brain. *Journal of Neuroscience*, 33, 7079–7090.
- Slone, L.K., Abney, D.H., Smith, L.B., & Yu, C. (2023). The temporal structure of parent talk to toddlers about objects. *Cognition*, 230, 105266.
- Smith, C.G., Jones, E.J., Charman, T., Clackson, K., Mirza, F.U., & Wass, S.V. (2023). Vocalization and physiological hyperarousal in infant-caregiver dyads where the caregiver has elevated anxiety. *Development and Psychopathology*, 35 (2), 459–470.
- Smith, C.G., Jones, E.J.H., Wass, S.V., Jacobs, D., Fitzpatrick, C., & Charman, T. (2022). The effect of perinatal interventions on parent anxiety, infant socio-emotional development and parent-infant relationship outcomes: A systematic review. JCPP Advances, 2, e12116.
- Smith, L., & Gasser, M. (2005). The development of embodied cognition: Six lessons from babies. Artificial Life, 11, 13–29.
- Smith, L.B., & Breazeal, C. (2007). The dynamic lift of developmental process. *Developmental Science*, 10, 61–68.
- Somers, J.A., Curci, S.G., Winstone, L.K., & Luecken, L.J. (2021). Within-mother variability in vagal functioning and concurrent socioemotional dysregulation. *Psychophysiol*ogy, 58, e13855.
- Somers, J.A., Luecken, L.J., McNeish, D., Lemery-Chalfant, K., & Spinrad, T.L. (2021). Second-by-second infant and mother emotion regulation and coregulation processes. *Development and Psychopathology*, 34, 1–14.
- Song, J.-H., Miller, A.L., Leung, C.Y.Y., Lumeng, J.C., & Rosenblum, K.L. (2018). Positive parenting moderates the association between temperament and self-regulation in low-income toddlers. *Journal of Child and Family Studies*, 27, 2354–2364.
- Spagnola, M., & Fiese, B.H. (2007). Family routines and rituals: A context for development in the lives of young children. *Infants & Young Children*, 20, 284–299.
- Spittle, A., Orton, J., Anderson, P.J., Boyd, R., & Doyle, L.W. (2015). Early developmental intervention programmes provided post hospital discharge to prevent motor and cognitive impairment in preterm infants. *Cochrane Database of Systematic Reviews*, 11, CD005495.
- Sterling, P. (2012). Allostasis: A model of predictive regulation. *Physiology & Behavior*, *106*, 5–15.

- Stern, D.N. (2018). The interpersonal world of the infant: A view from psychoanalysis and developmental psychology. London: Routledge.
- Stern, D.N., Jaffe, J., Beebe, B., & Bennett, S.L. (1975). Vocalizing in unison and in alternation: Two modes of communication within the mother-infant dyad. Annals of the New York Academy of Sciences, 263, 89–100.
- Stifter, C.A., & Braungart, J.M. (1995). The regulation of negative reactivity in infancy: Function and development. *Developmental Psychology*, 31, 448–455.
- Stoop, T.B., & Cole, P.M. (2022). Listening in: An alternative method for measuring the family emotional environment. *Clinical Child and Family Psychology Review*, 25, 151–165.
- Suarez-Rivera, C., Smith, L.B., & Yu, C. (2019). Multimodal parent behaviors within joint attention support sustained attention in infants. *Developmental Psychology*, 55, 96–109.
- Suveg, C., Shaffer, A., & Davis, M. (2016). Family stress moderates relations between physiological and behavioral synchrony and child self-regulation in mother–preschooler dyads. *Developmental Psychobiology*, 58, 83–97.
- Swanson, J.D., & Wadhwa, P.M. (2008). Developmental origins of child mental health disorders. *Journal of Child Psychology and Psychiatry, and Allied Disciplines, 49,* 1009–1019.
- Tamis-LeMonda, C.S., Kuchirko, Y., & Song, L. (2014). Why is infant language learning facilitated by parental responsiveness? *Current Directions in Psychological Science*, 23, 121–126.
- Thelen, E., Kelso, J.A.S., & Fogel, A. (1987). Self-organizing systems and infant motor development. *Developmental Review*, 7, 39–65.
- Thelen, E., & Smith, L.B. (1994). A dynamic systems approach to the development of cognition and action. Cambridge, MA: MIT Press.
- Thompson, R.A., Waters, S.F., Beauchaine, T.P., & Crowell, S.E. (2020). Development of emotion dysregulation in developing relationships. In *The Oxford handbook of emotion dysregulation* (pp. 99–113). Oxford: Oxford University Press.
- Tognoli, E., & Kelso, J.A.S. (2014). The metastable brain. *Neuron*, *81*, 35-48.
- Trevarthen, C. (1979). Communication and cooperation in early infancy: A description of primary intersubjectivity. Before Speech: The Beginning of Interpersonal Communication, 1, 530–571.
- Tronick, E. (1982). Social interchange in infancy: Affect, cognition, and communication. Maryland: University Park Press.
- Tronick, E.Z., Bruschweiler-Stern, N., Harrison, A.M., Lyons-Ruth, K., Morgan, A.C., Nahum, J.P., ... & Stern, D.N. (1998). Dyadically expanded states of consciousness and the process of therapeutic change. *Infant Mental Health Journal*, *19*, 290–299.
- van der Pal, S.M., Maguire, C.M., Bruil, J., Cessie, S., van Zwieten, P., Veen, S., ... & Walther, F.J. (2008). Very preterm infants' behaviour at 1 and 2 years of age and parental stress following basic developmental care. *British Journal of Developmental Psychology*, 26, 103–115.
- Van Geert, P. (1991). A dynamic systems model of cognitive and language growth. Psychological Review, 98, 3-53.
- Vernon-Feagans, L., Willoughby, M., & Garrett-Peters, P. (2016). Predictors of behavioral regulation in kindergarten: Household chaos, parenting, and early executive functions. *Developmental Psychology*, 52, 430–441.
- Wainstein, G., Rojas-Líbano, D., Medel, V., Alnæs, D., Kolskår, K.K., Endestad, T., ... & Matar, E. (2021). The ascending arousal system promotes optimal performance through mesoscale network integration in a visuospatial attentional task. *Network Neuroscience*, 5, 890–910.
- Wan, M.W., Green, J., & Scott, J. (2019). A systematic review of parent-infant interaction in infants at risk of autism. *Autism*, 23, 811–820.

- Wang, R., Chaudhari, P., & Davatzikos, C. (2023). Bias in machine learning models can be significantly mitigated by careful training: Evidence from neuroimaging studies. *Proceedings of the National Academy of Sciences of the United States of America*, 120, e2211613120.
- Warlaumont, A.S., Richards, J.A., Gilkerson, J., & Oller, D.K. (2014). A social feedback loop for speech development and its reduction in autism. *Psychological Science*, 25, 1314–1324.
- Warlaumont, A.S., Sobowale, K., & Fausey, C.M. (2022). Daylong mobile audio recordings reveal multitimescale dynamics in infants' vocal productions and auditory experiences. *Current Directions in Psychological Science*, 31, 12–19.
- Wass, S.V., Amadó, M.P., & Ives, J. (2022). Oscillatory entrainment to our early social or physical environment and the emergence of volitional control. *Developmental Cognitive Neuroscience*, 54, 101102.
- Wass, S.V. (2018). How orchids concentrate? The relationship between physiological stress reactivity and cognitive performance during infancy and early childhood. *Neuroscience & Biobehavioral Reviews*, 90, 34–49.
- Wass, S.V. (2021). The origins of effortful control: How early development within arousal/regulatory systems influences attentional and affective control. *Developmental Review*, 61, 100978.
- Wass, S.V. (2023). Allostasis and metastasis: The yin and yang of childhood self-regulation. *Development and Psychopathol*ogy, 35, 179–190.
- Wass, S.V., Clackson, K., Georgieva, S.D., Brightman, L., Nutbrown, R., & Leong, V. (2018). Infants' visual sustained attention is higher during joint play than solo play: Is this due to increased endogenous attention control or exogenous stimulus capture? *Developmental Science*, 21, e12667.
- Wass, S.V., Phillips, E., Smith, C., & Goupil, L. (2022). Vocalisations and the dynamics of interpersonal arousal coupling in caregiver-infant dyads. *eLife*, 11, e77399.
- Wass, S.V., Smith, C.G., Clackson, K., Gibb, C., Eitzenberger, J., & Mirza, F.U. (2019). Parents mimic and influence their infant's autonomic state through dynamic affective state matching. *Current Biology*, 29, 2415–2422.e4.
- Waters, S.F., West, T.V., Karnilowicz, H.R., & Mendes, W.B. (2017). Affect contagion between mothers and infants: Examining valence and touch. *Journal of Experimental Psychology: General*, 146, 1043–1051.
- Waters, S.F., West, T.V., & Mendes, W.B. (2014). Stress contagion: Physiological covariation between mothers and infants. *Psychological Science*, 25, 934–942.
- Welch, M.G. (2016). Calming cycle theory: The role of visceral/ autonomic learning in early mother and infant/child behaviour and development. *Acta Paediatrica*, *105*, 1266–1274.
- Wijnroks, L. (1999). Maternal recollected anxiety and motherinfant interaction in preterm infants. *Infant Mental Health Journal*, 20, 393–409.
- Winnicott, D.W. (1957). Mother and child: A primer of first relationships.
- Woolard, A., Lane, A.E., Campbell, L.E., Whalen, O.M., Swaab, L., Karayanidis, F., ... Benders, T. (2022). Infant and childdirected speech used with infants and children at risk or diagnosed with autism spectrum disorder: A scoping review. *Review Journal of Autism and Developmental Disorders*, 9, 290–306.
- Yatziv, T., Vancor, E.A., Bunderson, M., & Rutherford, H.J.V. (2021). Maternal perinatal anxiety and neural responding to infant affective signals: Insights, challenges, and a road map for neuroimaging research. *Neuroscience & Biobehavioral Reviews*, 131, 387–399.
- Yoo, H., Bowman, D.A., & Oller, D.K. (2018). The origin of protoconversation: An examination of caregiver responses to cry and speech-like vocalizations. *Frontiers in Psychology*, 9, 1510.

- Yoshida, H., Cirino, P., Burling, J.M., & Sunbok, L.E.E. (2020). Parents' gesture adaptations to children with autism spectrum disorder. *Journal of Child Language*, 47, 205–224.
- Yu, C., & Smith, L.B. (2012). Embodied attention and word learning by toddlers. *Cognition*, 125, 244–262.
- Yu, C., & Smith, L.B. (2013). Joint attention without gaze following: Human infants and their parents coordinate visual attention to objects through eye-hand coordination. *PLoS One*, 8, e79659.
- Yu, C., & Smith, L.B. (2016). The social origins of sustained attention in one-year-old human infants. *Current Biology*, 26, 1235–1240.
- Yu, C., & Smith, L.B. (2017). Multiple sensory-motor pathways lead to coordinated visual attention. *Cognitive Science*, 41, 5–31.
- Zhang, X., Gatzke-Kopp, L.M., Cole, P.M., & Ram, N. (2022). A dynamic systems account of parental self-regulation processes in the context of challenging child behavior. *Child Development*, 93, e501–e514.
- Zhang, Y.S., & Ghazanfar, A.A. (2016). Perinatally influenced autonomic system fluctuations drive infant vocal sequences. *Current Biology*, 26, 1249–1260.

Accepted for publication: 16 January 2024